BUZZ

SEATING AT ITS BEST









PRICE LIST

US EDITION

July 2022

Leather On Demand Pricing Effective March 24, 2025

INDEX

SIDE CHAIRS	
Jem	6
Caboodle Nesting Chair	12
Melo Side	24
Lineup Nesting Chair	60
SPECIALITY STOOLS	C/IIDETLIANE
,	
•	18
	18
Pronto Sit Stand	
EXECUTIVE TASK	
Leather On Demand	14
Bailey	16
Rika	26
MESH BACK TASK	
Dandy	
Nifty	21
Melo Task	23
Rika	
Pronto Mesh Heavy Duty	36
Dapper	58
Keen	59
Cloud Chair	61
PRONTO SERIES	
Sit/Stand	
Bantam	38
Bantam	
Bantam Petite Mid Back	

HEAVY DUTY TASK
Big & Tall
Shield
Pronto 24/7
SMALL FOOT PRINT TASK
Snap
Dandy
MISCELLANEOUS PARTS/ACCESSORIES
Arm Options
Caster Options
Arm Pad Options
Accessories
Parts List
STOOLS
Nifty
Melo Task
INICIO 109V

Pronto Mesh Heavy Duty

Pronto.



GSA CONTRACT



..... 32

.....29

..... 59

.....21

. 29

GSA Contract No. GS-28F-0040U TIN# 03-053-1579 SIN# 33721

SIN# 33721 Schedule MAS Office Furniture

Contract Period: September 01, 2008 – August 31, 2028 Business Size: Small

Buzz Seating, Inc.
4774 Interstate Drive
Cincinnati, OH 45246
Tel: (877) 263-5737
Fax: (513) 772-7328
Email: customerservice@buzzseating.com
Authorized dealer should be noted on order

Ordering address:

13a.

- 13b. Ordering procedures:
 For supplies and services, the ordering procedures, information on Blanket Purchase Agreements (BPA's) are found in Federal Acquisition Regulation (FAR) 8.405-3
- 14. Payment address:
 Buzz Seating, Inc.
 PO Box 31379
 Cincinnati, OH 45231
 Tel: (877) 263-5737
 Fax: (513) 772-7328
- 15. Warranty provisions:

 Buzz Seating offers a lifetime warranty against manufacturer's defects on components and 5 years on fabric and foam
- 16. Export packing charges: Quoted on request
- acceptance:
 A. Credit card number
 B. Credit card expiration date

Terms and conditions of government purchase card

- C. Individual's name as it appears on credit card & CVC code D. Telephone number to whom credit card is issued
- Terms and conditions of rental, maintenance and repair: Not applicable
- 19. Terms and conditions of installation: Contact Factory
- 20. Terms and conditions of repair parts: Contact Factory
- 20a. Terms and conditions for any other services: Contact Factory
- 21. Servicing Dealers: Available upon request
- 2. List of participating dealers: Available upon request
- 23. Preventive maintenance: Contact Factory
- 4a. Special attributes such as environmental attributes: Not Applicable
- 24b. Not Applicable
- 25. Unique Entity Identifier (UEI): USUQSLEY3MN3
- 26. Central Contractor Registration:
 Buzz Seating, Inc. is registered and current in The System for Award Management (SAM.gov)

- Special Item Numbers Awarded: 33721 Multipurpose Seating 33721 Stacking Chairs
- 1b. Lowest Priced Item:
 - 33721 PRB01 \$535.00 33721 FL00 \$395.00
- 1c. Hourly rates: Not Applicable
- 2. Maximum order: \$250,000.00
- 3. Mimimum order: \$100.00
- Georgaphic coverage:
 The 48 contiguous states and the District of Columbia,
 Alaska, Hawaii, Puerto Rico, and the Virgin Islands
- 5. Point of production: Cincinnati, OH and Cambridge, ON
- 6. Discount from list:
 - Quantity discounts: \$50,000.00-\$99,999.00 extra 1% off net \$100,000.00-\$149,000.00 extra 2% off net \$150,000.00-\$200,000.00 extra 3% off net
- 3. Prompt payment terms: Net 30 Days
- 9a. Notification that government purchase cards are accepted or not accepted above the micro-purchase threshold Yes-Credit Cards accepted-Visa and Mastercard
- 9b. Notification whether government purchase cards are accepted or not accepted above the micro-purchase threshold Yes-Credit Cards accepted-Visa and Mastercard
- 10. Foreign items:
- 11a. Time of delivery: 14 days after receipt of order

None

- 11b. Expedited delivery:
 Available on all products-Contact Factory
- 11c. Overnight and 2-day delivery:
 Available on all products-Contact Factory
- 11d. Urgent requirements:
 As per clause I-FSS-100 A, to effect a faster delivery,
 please contact the local dealer or factory
- F.O.B. points: Destination/CONUS, within the 48 contiguous states and the District of Columbia. Port of embarkation for delivery to Alaska, Hawaii, Puerto Rico and the Virgin Islands

BUSINESS DONE RIGHT!

Prices

All prices are suggested manufacturer's list and are subject to change without notice. Prices in effect at the time of the order acceptance shall apply.

Shipping Cartons/Blanket Wrap

All products are delivered in a box and assembly may be required. Blanket wrapped shipments can be prearranged with Customer Service for full truckload quantities only. Additional fees may apply.

Freight Terms & Claims

All shipments are subject to the standard freight program which requires a minimum of twelve (12) chairs for free freight, or \$25 net per chair when ordering eleven (11) or fewer to the contiguous 48 United States. Prepaid freight is based upon standard ground shipments. Additional charges may apply for any special delivery requests such as inside or residential delivery or liftgate service. Buzz Seating reserves the right to determine the most economical shipment method and is not responsible for delays that may occur during transit. If any delivered product arrives damaged or missing parts, Buzz Seating must be notified within fourteen (14) calendar days of receipt of product. Purchaser waives any right to claim damage or missing parts and incurred charges will be the responsibility of the receiver for claims received after fourteen (14) calendar days.

Product Design

Buzz Seating reserves the right to make changes in design or material to discontinue products and/or change components at its discretion. Chair dimensions are often interpreted differently depending upon the manner in which measured. Actual dimensions can vary slightly depending on model and options selected.

To Order

Specify model number and all other applicable information on a purchase order. Orders will be immediately acknowledged identifying the products ordered, price and scheduled ship date. Customers are responsible to review order acknowledgments for accuracy. Please note that verbal orders cannot be accepted.

Changes and Cancellations

Orders that have entered any stage of production cannot be canceled without penalty. Order changes must be in writing and, upon review, a decision will be made if the change can be accepted and/or calculation of applicable or additional costs or fees due to change(s).

Returns

Authorization for return must be requested and approved by Buzz Seating prior to the return of the product. Returns are subject to a 35% restocking charge of the net sale and applicable shipping costs. Unauthorized returns will not be accepted.

Shipping Terms

Orders are shipped as soon as possible or as requested by the purchaser. Factors such as quantity or fabric selection can affect shipping schedules. Buzz Seating is not responsible or liable for any financial consequences resulting from production, shipping or delivery delays.

CAL 117-2013 and CAL 133

Buzz Seating's entire line meets CAL 117-2013 fire standards. CAL 133 is available on most models. Burn certificates available upon request. Check with Customer Service for additional information.

Authorized Dealer Requirement

To become an authorized Buzz Seating dealer, a dealer must be willing and able to provide full dealer services to the end user, including, but not limited to, design, product demonstrations, on-site installation, delivery, repairs, service, and warranty work. Additionally, Buzz Seating reserves the right to designate and authorize a dealer of record of its choice as it relates to a specific project, order or contract.

e-commerce

Buzz Seating reserves the right to restrict e-commerce sales of its products. Dealers are required to receive written permission to promote, display and sell Buzz Seating products via e-commerce. Additionally, a minimum advertised price (MAP) program must be observed.

Credit Terms and Policy

Where credit has been established, terms are net 30 days. A service charge of 1-1/2% per month or the maximum allowed by law will be imposed on all past due accounts. New accounts are required to submit a dealer application before an order can be processed. A minimum 50% deposit is required with the first order. Initial orders of \$1,000 or less require full prepayment. Once credit has been established, deposits are only required based upon payment history, unusual circumstances, or large orders. Payments made by credit card are subject to a 4% fee.

Warranty

Buzz Seating warrants to the original purchaser that components and workmanship will be free from defects under normal use from the date of original purchase as described below. As the sole remedy under this warranty, the company will repair or replace, at its discretion, without charge to original

purchaser only the defective products or parts as follows:

Components

LIFETIME WARRANTY which is the entire time owned by the original end user for all chair components including pneumatic cylinder, mechanism, base, and casters.

Upholstery and Foam

5 year warranty on upholstery and foam; 10 year warranty on mesh. COM is not covered under the Buzz Seating warranty.

Normal use is defined under this warranty as standard commercial use based upon the product being properly utilized in a typical office environment, 8 hours per day, 5 days per week, with a weight limit not to exceed specified chair model weight. See specific chair series price book pages for weight limits and/or amended warranty information.

Normal wear and tear is not warrantied. Damages from misuse, abuse, alterations, accident or negligence are not covered. Buzz Seating is not responsible for incidental or consequential damages. Any labor or travel cost regarding installation, service, or repairs are the full responsibility of the dealer. Orders processed by Buzz Seating are done so with unconditional and full acceptance by the purchaser of Buzz Seating's published terms, conditions, and warranties. Absent Buzz Seating's willful misconduct or gross negligence, Buzz Seating shall not be liable for any damages or loss arising from the products, including personal injury or damage to property.

Buzz Seating reserves the right to replace any discontinued product under warranty with an equal product of its choice. In the case that product design changes or component alterations do not permit an equal or similar product to be supplied, Buzz Seating reserves the right to resolve any warranty issue at its own discretion.

Except for the express representations and warranties set forth herein, Buzz Seating expressly disclaims and makes no warranties or representations, either express or implied son the products, including, but not limited to, any warranty of quality, design, condition, merchantability, or fitness for any purpose, or any warranty against patent infringement or latent defects. Except as expressly contained herein, all products are acquired as is, where is, with all faults, and without express or implied warranty of any kind.

Force Majeure

Buzz Seating shall not be liable for delay or failure to perform due to any event reasonably beyond its control, including but not limited to: fire, flood, strike, act of God, act of any governmental authority or of customer, riot, embargo, fuel or energy shortage, wrecks or delay in transportation, inability to obtain necessary labor, materials or manufacturing facilities from usual sources or failure of suppliers to meet their contractual obligations. In the event of a delay due to any such cause, Buzz Seating, at its sole discretion, may extend the date of delivery or time from completion as reasonably necessary to overcome the effect of such delay, to allocate any available supply of goods in a manner it deems reasonable, or to cancel any order. Should a qualifying event occur, Buzz Seating will immediately notify the customer's authorized representative by phone and email.

Buzz Seating strives to utilize North American manufactured components and labor whenever possible.

USMCA Compliant / TAA Compliant MAS Certified Green All products meet or exceed ANSI/BIFMA Standards

©2003-2025 Buzz Seating, Inc. All rights reserved.

 $\mathbf{2}$

COM Instructions (Customer's Own Material)

COM Approval

All COM fabric must be approved for use by Buzz Seating. It is recommended that a full yard of sample upholstery be submitted for testing and approval prior to processing an order. Many upholsteries are already pre-approved and do not require sampling. Please check with Customer Service for direction.

Yardage Requirements

For plain, non-directional, solid color or non-patterned upholstery, please follow the yardage requirements printed in this price book for each chair; however orders of 10 chairs or more usually require less yardage due to upholstery yield. Some repeat or patterned upholstery may require additional yardage. Contact Customer Service for exact yardage requirements.

Production Scheduling and Shipping

COM fabrics will be scheduled immediately into production upon receipt of the fabric at our plant location.

Submitting COM Upholstery

For identification purposes, it is important to reference the dealer's name and purchase order number on all upholstery rolls. Upholstery that requires special application or direction must be clearly explained by completion and submission of the form below. It is very important to follow all instructions listed regarding submission of COM upholstery.

Please Note

COM fabric will be inspected at our plant for quality issues. Buzz Seating will not be held responsible for defects, color, dye lot variations, or material flaws regarding COM fabric. Buzz Seating does not provide warranty for COM fabrics. Excess yardage will not be returned unless requested. A written request must be received at the time of order for return of excess COM yardage. Shipping charges are applicable.

Custom Upholstery Requests

Buzz Seating offers a graded-in program for many upholstery suppliers that is published on the website. For any COM not listed, contact Customer Service for direction. Buzz Seating assumes no liability or warranty for any COM material. Only upholstery specifically carded within the Buzz Seating program will retain the published warranty.

ctions (Customer's Own Material)

COM Form

Name Phone Application: Contact Person Fax Address Email Horizontal Purchase Order Number Horizontal Chair Model Qty Ordered Yardage Required Per Chair COM Mill Supplier COM Upholstery Name/Number COM Upholstery Color Vertical	Please Check One:	Upholstery and form for pre-testing a Upholstery and form for actual order	nd approval only	Please circle horizontal or vertical for correct upholstery
Address Email	Name	Phone		application:
Purchase Order Number	Contact Person	Fax		_
Chair Model Qty Ordered Yardage Required Per Chair COM Mill Supplier COM Upholstery Name/Number COM Upholstery Color Vertical				<
Chair Model Qty Ordered Yardage Required Per Chair COM Mill Supplier COM Upholstery Name/Number COM Upholstery Color Vertical	Purchase Order Number			ੋਸ਼ੀ Horizontal
Qty Ordered	Chair Model			
COM Mill Supplier COM Upholstery Name/Number COM Upholstery Color Vertical				
COM Upholstery Name/Number Vertical	Yardage Required Per Chair			
COM Upholstery Color Vertical	COM Mill Supplier			
	COM Upholstery Name/Number			
Total Yardage Shipped	COM Upholstery Color			Vertical
	Total Yardage Shipped			

PLEASE CONTACT CUSTOMER SERVICE FOR ADDRESS TO SHIP COM UPHOLSTERY

NOTE Be sure to follow COM instructions on previous page

Top of Chair

Attach Upholstery Here

(Place upholstery in the direction it should be applied to the chair. If not returned with upholstery direction specified, factory will make judgment.)

Bottom of Chair

JEM[®]Chair



Jem® Page 7



Jem®+3 Page 8



Jem®+6 Page 9



Jem® Counter Stool

Page 10



Jem® Bar Stool Page 11



Jem® Polyurethane

Page 7

Jem[®] Side Chair Series

The chair that sits like a gem.

- 1" oval steel frame tubing for added strength
- Arm or armless
- · Black or gray frame
- · Black or gray arms
- · Stackable 3 high

- Full sized back
- Compound double curved back

<u>ADD</u>

115

46

- for extreme comfort
- Optional casters

- Waterfall seat front
- Wall saver legs
- Nylon black glides (standard)
- Ships fully assembled

Back Panel Options

Buzz Seating is not responsible for back panel wear or tear

regardless of option chosen. For additional back wear protection,

SB Standard upholstered back panel. (DEFAULT)

BB Ballistic nylon back - recommended (no upcharge)

BB is recommended. **BP** is not available on Jem chairs.



All prices are LIST

Model	Frame Color	Arm	1	COM 2	Uphols 3	stery Gra	de 5	6
JEM00BK	black	armless	455	495	545	595	655	725
JEM00GR	gray	armless	455	495	545	595	655	725



All prices are LIST

Model	Frame Color	Arm (Specify Arm Color)	1	COM 2	Uphol:	stery Gra 4	de 5	6
JEM10BK	black	arm BK/arm GR	520	560	610	660	720	790
JEM10GR	gray	arm BK/arm GR	520	560	610	660	720	790



Shown with CC09 carnet casters (not stackable)



Polyurethane Version



Adjustable width ganging brackets 35 / pair Chrome and custom color frame finishes available. Minimum order quantity and extended lead time applies. Contact Customer Service for further information





1" Extra Seat Foam

Adjustable Width Ganging Brackets

Polyurethane Version: • Extended lead time

· Minimum order quantity

Grade 4 pricing

Actual dimensions will vary depending on model and options selected. seat width 19.5" seat height from floor

seat depth 18.5" Weight: JEM00 18 lbs. JEM10 21 lbs.

COM Requirements: 1.25 yards per chair

back width 19.5"

back height 16" overall outside width 21.5" armless overall outside width 25" with arms overall outside depth 24" overall outside height 33.5"

overall height at arm 27"

TO ORDER, please specify: options fabric pattern fabric color price EXAMPLE JEM10BK MOGULS **FLARE 2188** EF

FREIGHT PROGRAM 11 or fewer \$25 net per chair 12 or more **free** shipping



The chair that sits like a gem.

• 1" oval steel frame tubing for added strength

JEM10+3GR

MODEL#

CAL133

CC09

HC09

EF

GB

- Arm or armless
- · Black or gray frame
- Black or gray arms
- Stackable 3 high

- Full sized back
- Compound double curved back for extreme comfort
- Optional casters

- Waterfall seat front
- Wall saver legs
- Nylon black glides (standard)
- Ships fully assembled

750 lb. Capacity

All prices are LIST

All prices are LIST

Model	Frame Color	Arm	1	COM 2	Uphol: 3	stery Gra 4	de 5	6
JEM00+3BK	black	armless	695	745	825	935	1045	1170
JEM00+3GR	gray	armless	695	745	825	935	1045	1170



<u>ADD</u>

130

46

46

52

gray

Additional Options

California Technical Bulletin 133

Black carpet casters (set of 4)

Black hard floor casters (set of 4)

(350 lb. capacity)

(350 lb. capacity)

1" Extra seat foam

arm BK/arm GR

Model	Frame Color	Arm		СОМ	Upholstery Grade				
		(Specify Arm Color)	1	2	3	4	5	6	
<u>JEM10+3BK</u>	black	arm BK/arm GR	760	810	890	1000	1110	1235	

760



Shown with **CC09** black carpet casters (not stackable)

Back Panel Options

810

SB Standard upholstered back panel. (DEFAULT)

890

1000

1110

BB Ballistic nylon back – recommended (no upcharge)

Buzz Seating is not responsible for back panel wear or tear regardless of option chosen. For additional back wear protection, **BB** is recommended. **BP** is not available on Jem chairs.



Adjustable Width

Ganging Brackets

Actual dimensions will vary depending on model and options selected

Adjustable width ganging brackets 35 / pair

Chrome and custom color frame finishes available. Minimum order quantity and

extended lead time applies. Contact Customer Service for further information.

Dimensions:	seat width 22.5" seat depth 18.5"	seat height from floor 17.5"	back width 22.5" back height 16"	
Weight:	ocur uopiii 1010		overall outside width	24.5" armless
JEM00+3	24 lbs.		overall outside width	28" with arms
JEM10+3	28 lbs.		overall outside depth	24"
			overall outside height	33.5"
COM Requirer	nents: 2.25 yards pe	r chair	overall height at arm	27"

TO ORDER, please specify: model options fabric pattern fabric color price
EXAMPLE JEM10+3BK - MOGULS FLARE 2188 760





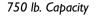
The chair that sits like a gem.

- 1" oval steel frame tubing for added strength
- Arm or armless
- · Black or gray frame

Jem®+6 Side Chair

Black or gray arms

- Waterfall seat front
- Full sized back
- Compound double curved back for extreme comfort
- Wall saver legs
- Nylon black glides
- Ships fully assembled



All prices are LIST

Model	Frame Color	Arm	1	COM 2	Uphol: 3	stery Gra	de 5	6
JEM00+6BK	black	armless	800	850	930	1040	1150	1275
JEM00+6GR	gray	armless	800	850	930	1040	1150	1275



All prices are LIST

Model	Frame Color	Arm (Specify Arm Color)	1	COM 2	Uphol 3	stery Gra	de 5	6
<u>JEM10+6BK</u>	black	arm BK/arm GR	865	915	995	1105	1215	1340
<u>JEM10+6GR</u>	gray	arm BK/arm GR	865	915	995	1105	1215	1340

Additional Options

MODEL	MODEL#					
CAL133	California Technical Bulletin 133	145				
EF	1" Extra seat foam	64				
GB	Adjustable width ganging brackets	35 / pair				
CF/CFC	Chrome and custom color frame fil available. Minimum order quantity extended lead time applies. Contac Customer Service for further inform	and ct				

Back Panel Options

SB Standard upholstered back panel. (DEFAULT)

BB Ballistic nylon back – recommended (no upcharge)

Buzz Seating is not responsible for back panel wear or tear regardless of option chosen. For additional back wear protection, **BB** is recommended. **BP** is not available on Jem chairs.



|| || || Adjustable Width
Ganging Brackets

Actual dimensions will vary depending on model and options selected.

Dimensions:	seat width 25.5	seat neight from floor	Dack width 25.5	
	seat depth 18.5"	17.5"	back height 16"	
Weight:			overall outside width	27.5" armless
JEM00+6	30 lbs.		overall outside width	31" with arms
JEM10+6	34 lbs.		overall outside depth	24"
			overall outside height	33.5"
COM Require	ments: 3 yards per ch	nair	overall height at arm	27"

TO ORDER, please specify: EXAMPLE

FREIGHT PROGRAM

11 or fewer \$25 net per chair

12 or more **free** shipping

model JEM10+6BK options -

tions -

fabric pattern

MOGULS

fabric color FLARE 2188 price **865**





- 1" oval steel frame tubing for added strength
- Arm or armless
- · Black or gray frame
- · Black or gray arms

- · Waterfall seat front
- Full sized back
- Compound double curved back for extreme comfort
- Wall saver legs
- Soft black multi surface glides (standard)
- Ships fully assembled



All prices are LIST

Model
JEM24S00BK
JEM24S00GF
JEM24S10BK
JEM24S10GF

0 4"	 hoiah

Model	Frame Color	Arm		COM	Uphol	stery Gra	de	
		(Specify Arm Color)	1	2	3	4	5	6
JEM24S00BK	black	armless	650	690	740	785	845	915
JEM24S00GR	gray	armless	650	690	740	785	845	915
<u>JEM24S10BK</u>	black	arm BK/arm GR	715	755	805	850	910	980
<u>JEM24S10GR</u>	gray	arm BK/arm GR	715	755	805	850	910	980

350 lb. Capacity

All prices are LIST

Model	Frame Color	Arm (Specify Arm Color)	1	COM 2	Uphol:	stery Gra	de 5	6
JEM27S00BK	black	armless	650	690	740	785	845	915
JEM27S00GR	gray	armless	650	690	740	785	845	915
JEM27S10BK	black	arm BK/arm GR	715	755	805	850	910	980
JEM27S10GR	gray	arm BK/arm GR	715	755	805	850	910	980



27" seat height

Use for work surfaces up to 36" high

Additional Options

MODEL	<u>#</u>	<u>NDD</u>
CAL133	California Technical Bulletin 133	115
EF	1" Extra seat foam	46
GB	Adjustable width ganging brackets	35 / pa

CF/CFC Chrome and custom color frame finishes available. Minimum order quantity and extended lead time applies. Contact Customer Service for further information.

Back Panel Options

SB Standard upholstered back panel. (DEFAULT)

BB Ballistic nylon back – recommended (no upcharge)

Buzz Seating is not responsible for back panel wear or tear regardless of option chosen. For additional back wear protection, BB is recommended. BP is not available on Jem chairs.





Ganging Brackets

1" Extra Seat Foam

overall outside width 21.5" armless overall outside width 25" with arms

Weight: overall outside height 40" JEM24S 25 lbs. seat height from floor 24" JEM27S 27 lbs. seat height from floor 27" overall outside height 43"

back width 19.5"

back height 16"

Actual dimensions will vary depending on model and options selected.

COM Requirements: 1.25 yards per chair

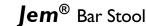
seat depth 18.5"

Dimensions: seat width 19.5"

TO ORDER, please specify:	model	options	fabric pattern	fabric color	price
EXAMPLE	JEM24S00BK	EF	MOGULS	FLARE 2188	696







- 1" oval steel frame tubing for added strength
- Arm or armless
- · Black or gray frame
- · Black or gray arms

- · Waterfall seat front
- Full sized back
- Compound double curved back for extreme comfort
- Wall saver legs
- Soft black multisurface glides (standard)
- Ships fully assembled



350 lb. Capacity All prices are LIST Frame Color Model Arm **Upholstery Grade** (Specify Arm Color) JEM30S00BK black 650 690 740 785 845 915 armless JEM30S00GR 650 690 740 785 845 915 gray armless JEM30S10BK black arm BK/arm GR 715 755 805 850 910 980 **JEM30S10GR** 715 755 805 arm BK/arm GR 850 910 980 gray

30" seat height

Use for work surfaces up to 42" high

TO ORDER, please specify:

 $\bigcirc\bigcirc$

	Additional Options				
MODEL	# A	.DD			
CAL133	California Technical Bulletin 133	115			
EF	1" Extra seat foam	46			
GB	Adjustable width ganging brackets	35 / pair			
CF/CFC	Chrome and custom color frame fir available. Minimum order quantity a extended lead time applies. Contac Customer Service for further inform	and t			

Back Panel Options

SB Standard upholstered back panel. (DEFAULT)

BB Ballistic nylon back – recommended (no upcharge)

Buzz Seating is not responsible for back panel wear or tear regardless of option chosen. For additional back wear protection. BB is recommended. BP is not available on Jem chairs.





price

696

Actual dimensions will vary depending on model and options selected. back width 19.5"

options

Dimensions: seat width 19.5" overall outside width 21.5" armless seat depth 18.5" back height 16" overall outside width 25" with arms Weight: JEM30S 30 lbs. seat height from floor 30" overall outside height 46"

fabric pattern

COM Requirements: 1.25 yards per chair





fabric color

FLARE 2188

Caboodle® Nesting Chair Mesh Back Series





Extreme comfort, quality construction, value-priced.

- Solid overall construction
- Arm or armless
- Black or silver frame
- Durable poly mesh back
- Ships KD with assembly required



зии ів. Сар	acity	All prices are l	LIST
Model	Frame Color	Description	Stock Black
CA00BK	black	armless	420
CA00SR	silver	armless	420

Ships with **CC02** hooded carpet casters



Model	Frame Color	Description	Stock Black
CA10BK	black	with arms	440
CA10SR	silver	with arms	440

Ships with CC02 hooded carpet casters

	Additional Options	
MODEL#		<u>ADD</u>
HC02	Black hard floor casters (set of 4)	46

Actual dimensions will vary depending on model and options selected.

seat width:	18.5"	back width:	18.25"	overall outside width:	22.75" armless	overall outside depth:	24"
seat depth:	18"	back height:	17"	overall outside width:	24.75" with arms	overall outside height:	34"

CA00 (armless): 18 lbs. CA10 (with arms) 21 lbs.

TO ORDER, please specify:	model	options	price	
EXAMPLE	CA10BK	HC02	486	



Two chairs per box

seat height from floor: 19"

overall height at arm: 25.25"



Genuine Leather

In Stock - Quick Ship

See All 26 Models On Next Pages







LOD98



LOD138







LOD128



New!



LOD90BK \$1,120 List



LOD98BK \$1,325 List

New!



New!

LOD105BK \$1,175 List



LOD50BK BLACK \$945 List



LOD55BK BLACK \$1,035 List



LOD58BK BLACK \$1,085 List



LOD189BK BLACK \$1,495 List

New!



LOD118BK \$1,325 List

New!



New!



Leather On Demand Pricing Effective March 24, 2025









LOD78BK BLACK LOD78GR GRAY \$1,370 List



LOD85BK BLACK **LOD85BN** BROWN **LOD85AL** ALMOND **LOD85WH** WHITE \$1,410 List



LOD88BK BLACK LOD88BN BROWN **LOD88AL** ALMOND **LOD88WH** WHITE \$1,530 List

New!



LOD150BK \$795 List





LOD20BN BROWN

\$795 List











\$1,290 List





Ships KD with assembly required. **Note:** Ships with all purpose casters.

	Additional Options	
MODEL# BACO	Base collar (adds 3/4" to seat height)	ADD 6



LOD45BK BLACK **LOD45GR2T** GRAY TWO-TONE **LOD45LA2T** LATTE TWO-TONE \$1,205 List



LOD48BK BLACK **LOD48GR2T** GRAY TWO-TONE **LOD48LA2T** LATTE TWO-TONE \$1,315 List



LOD65BK BLACK **LOD65BN BROWN LOD65WH WHITE** \$1,230 List



LOD28BN BROWN

\$1,180 List

LOD68BK BLACK **LOD68BN BROWN** \$1,310 List



Polyurethane Series



- · Simple synchro tilt
- Optional drop-away or height-adjustable arms
- Molded foam seat

- · Convex back
- Back and seat upholstered in same or contrasting fabrics
- Ships KD with assembly required

		300 lb. Capacity All prices are LIS				s are LIST	
Arm Ontions	Arm Pad Options		СОМ	Uphol	stery Grad	е	
Arm Options	(default pad in bold)	1	2	3	4	5	6
armless	-	795	820	845	870	895	920
DA drop away	BAP , BT	920	945	970	995	1020	1045
ATS adj. T	BAP, BT	920	945	970	995	1020	1045
ATS/AW adj. T	BAP, BT	935	960	985	1010	1035	1060

Ships with CC07-SL black & silver non-hooded carpet casters and CY06 height cylinder

Mechanism Functions

swivel synchro

Great for mid management, conference room

and meeting applications. Simple adjust-

Synchro Tilter

BA02

Swivels 360°, pneumatic cylinder seat height adjustment, synchronized tilt between seat and back, locks in upright position, tilt tension control.



BAP Buzz arm pad

MODEL# <u>ADD</u> GLBG Stationary bell glides (set of 5) 41 HC07 46 Hard floor casters (set of 5) Black only ALUM PKG Includes: Base25-THA, 219 Cylinder (CY02-CH), Casters (CCCH or HCCH)

Additional Options

Arm Options



DA drop away

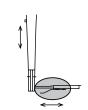


ATS adj. T height adjustment (BT pad recommended)

Arm Pad Options

(default pad if none

specified)



ATS/AW adj. T includes height and width adjustment (BT pad recommended)

Actual dimensions will vary depending on model and options selected.

Dimensions:

seat width 20.5" seat depth 18" seat height from floor 16"-215" back width 20.5" back height 22"

Weight: 38 lbs.

COM Requirements: 2.25 yards per chair



Option 2 use pricing for highest fabric grade selected

TO ORDER, please specify:	model	arm	arm pad	options	fabric pattern	fabric color	back faux color	price
EXAMPLE	BA02	ATS	ВТ	-	MOGULS	FLARE 2188	BLACK	920



Self-skinned polyurethane

• Industrial, medical or lab applications

 Chair or stool version Easy cleaning · Hard floor soft wheel casters Ships KD with assembly required

Chair Version

300 lb. Capacity Model Description Chair <u>UR4001</u> Basic Task (1 paddle) 345 Swivels 360°, pneumatic cylinder seat height adjustment **UR4003** Posture Back (2 paddles) 455 Swivels 360°, pneumatic cylinder seat height adjustment, infinite back angle adjustment, back height adjustment

Ships with CY02 height cylinder and includes HC01 hard floor casters.

Stool Version

Stool Version	300 lb. Capacity	All prices are LIST
Model	Description	Chair
UR4001-XSP	Basic Task (1 paddle) Swivels 360°, pneumatic cylinder seat height adjustment	501
<u>UR4003-XSP</u>	Posture Back (2 paddles) Swivels 360°, pneumatic cylinder seat height adjustment, infinite back angle adjustment, back height adjustment	611

Ships with CY05 10" cylinder, footring and HC01 hard floor casters.

Additional Options					
MODEL#		ADD			
GLBG	Stationary bell glides (set of 5)	41			
MSLC	Self-braking hard floor casters brake when unoccupied (set of 5)	69			
MSRLC	Self-braking hard floor casters brake when occupied (set of 5)	75			
CC01	Carpet casters-black only (set of 5)	N/C			

17

Actual dimensions will vary depending on model and options selected.

Dimensions: seat width 18" seat height from floor chair 15.5"-20.5" back width 16" seat depth 17" seat height from floor stool 21"-31" back height 18"-20"

approx. 30 lbs. chair approx. 33 lbs. stool

TO ORDER, please specify:	model	options	price
EXAMPLE	UR4001-XSP	MSLC	579



16

All prices are LIST

Chair 24" base

Stool 26" base

General Purpose/Medical/Dental Series

- · 3" Back height adjustment
- 16" diameter seat
- Dual seat height adjustment handles
- Self pivoting spring back

- Coordinating colors back bar, control & handles, base and casters
- Partial assembly required

Only available in medical grade high performance upholstery.

300 lb. Capacity

200 lb Cabasia

All prices are LIST

421

Medical High Gr Vinyl

3 5

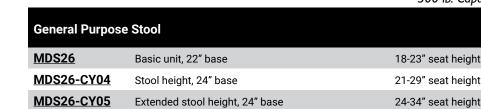
340

381

404

361

384




Ships with matching color **HC01** soft wheel hard floor casters.

		300 lb. Capacity		All pr	ices are LIST
General Purpos	se Stool With Back		Medical 2	High G 3	ir Vinyl 5
MDS36	Basic unit, 22" base	18-23" seat height	475	505	565
MDS36-CY04	Stool height, 24" base	21-29" seat height	516	546	606
MDS36-CY05	Extended stool height, 24" base	24-34" seat height	539	569	629
MDS36-SP	Stool height with 20" adjustable footring, 24" base	21-29" seat height	608	638	698
MDS36-XSP	Extended stool height with 20" adjustable footring, 24" base	24-34" seat height	631	661	721

Ships with matching color HC01 soft wheel hard floor casters.



300 lb. Capacity All prices are LIST



Ships with matching color HC01 soft wheel hard floor casters.



18



3" back height adjustment view



TO ORDER, please specify:	model	color combo	options	fabric pattern	fabric color	price
EXAMPLE	MDS26	BLACK	-	SPIRIT	413 DOVE	320











Black base/casters Not available on MDS16

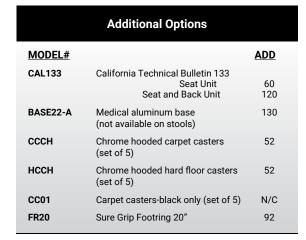
Dk Gray base/casters

REQUIRED Specify the following:

Black Combo: Black mechanism, base, casters and cylinder Lt Gray mechanism, base, casters and chrome cylinder Lt Gray Combo: *Dk Gray Combo: Dk Gray mechanism, base, casters and chrome cylinder Sand mechanism, base, casters and chrome cylinder

* limited stock - discontinuing. Call customer service





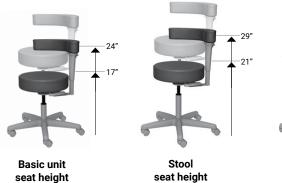
Back Panel Options

Ships with black bumper trim unless another color is specified. Choose from 6 colors. Refer to web site for

Buzz Seating is not responsible for back panel wear or tear.







Extended stool seat height

Actual dimensions will vary depending on model and options selected.

Dimensions:

MDS36 back width 15.5" MDS36 back height 11.5"

Seat width 16"

COM Requirements: Seat: .75 yards Back: 1.25 yards Actual dimensions will vary depending on model and options selected.

MDS16 back width 15.5" MDS16 back height 11.5"

Seat width 16"

COM Requirements: Seat: .75 yards









- Upholstered seat and black mesh back
- Simple synchro tilt
- Tilt tension adjustment

- With or without height-adjustable arms
- Ships KD with assembly required

300 lb. Capacity	All prices are LIST
Model	Stock Black
DANDY ARMLESS	515
DANDY WITH ARMS	575

Ships with CC07 hooded carpet casters and CY10 height cylinder

	Additional Option	
MODEL#		<u>ADD</u>
HC07	Hard floor casters (set of 5)	46

Actual dimensions will vary depending on model and options selected.

back width 19.5"

back height 20"

seat width 21" seat depth 20.5"

seat height from floor 18"-22" Weight: 34 lbs.

COM Requirements: 1 yard per chair

TO ORDER, please specify:	model	options	fabric pattern	fabric color	price
EXAMPLE	DANDY WITH ARMS	•	MOGULS	FLARE 2188	575



Nifty Series[™] Upholstered Seat Mesh Back



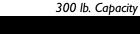
- Upholstered seat and black mesh back
- Synchro tilt with 4 position lock
- Tilt tension adjustment
- Seat slider

- Height and width adjustable arms
- · Lumbar adjustment
- Ships KD with assembly required



300 lb. Capacity All prices are LIST COM **Upholstery Grade** Model Stock Black 3 **NIFTY-L** synchro tilt 850 1020 1055 1110 1170

Ships with CC07 non-hooded carpet casters and CY07 height cylinder



All prices are LIST

Model		Stock Black List
NIFTY-L-SP	seat height from floor 23"-31"	983
NIFTY-L-XSP	seat height from floor 25"-35"	1006

Ships with CC07 non-hooded carpet casters and CY04 or CY05 height cylinder

Stool version non-tilting. Seat height adjustment only.

	Additional Option		
MODEL#		ADD	
HC07	Hard floor casters (set of 5)	46	

Actual dimensions will vary depending on model and options selected.

Dimensions:

seat width 20.5" back width 19.75" seat depth 19"-21.5" (stool 19") back height 23" seat height from floor 19"-21.5" (chair) seat height from floor 23"-31" (stool) seat height from floor 25"-35" (extended stool) Weight: Chair 43 lbs.

COM Requirements: 1 yard per chair

TO ORDER, please specify:	model	options	fabric pattern	fabric color	price
EXAMPLE	NIFTY-L	HC07	MOGULS	FLARE 2188	896





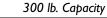
Melo® Basic

Mesh back companion chair

- 7/8" steel frame
- · Black frame
- Deep waterfall front seat edge

- 14 gauge steel Arm or armless
- Durable mesh back
- Stackable Multiple mesh colors

Ships fully assembled.



All prices are LIST

All prices are LIST

Madal	France Oaler	Description		сом	Uphol	stery Gra	de	
Model	Frame Color	Description	1	2	3	4	5	6
ME00BK	black	armless	380	400	420	440	460	480



300 lb. Capacity

Model	Frame Color	Description		СОМ	de	e		
Model	riaine coloi	Description	1	2	3	4	5	6
ME10BK	black	with arms	435	455	475	495	515	535



Additional Options				
MODEL	<u>#</u>	<u>DD</u>		
CAL133	California Technical Bulletin 133	60		
CC09	Black carpet casters (set of 4)	46		
HC09	Black hard floor casters (set of 4)	46		
GB	Adjustable width ganging brackets	35 / pair		
CF/CFC	Chrome and custom color frame fir available. Minimum order quantity extended lead time applies. Contac Customer Service for further inform	and et		

MODEL#	COLOR	<u>ADD</u>
MM001	Red	65
MM003	Green	65
MM005	Dk Gray	65
MM000	Black mesh is default	0



Adjustable Width Ganging Brackets

See www.melochair.com for actual mesh colors



Dk Gray





Actual dimensions will vary depending on model and options selected.

Dimensions:	seat width	18"	
	seat denth	18 5"	

15 lbs.

17 lbs.

COM Requirements: 1 yard per chair

model

ME10BK

seat height from floor

options

overall outside depth arm height

back width 17.5" back height 17" overall outside width

overall outside height 33.5"

fabric pattern

MOGULS

overall outside width 22.25" with arms

fabric color

FLARE 2188

back mesh color price MM001 500

Black

FREIGHT PROGRAM 11 or fewer \$25 net per chair 12 or more **free** shipping



- Upholstered seat
- Free floats in unlocked position
- Tilt tension adjustment
- Ships KD with assembly required

2/5 II	ь. Са ₁	pacity
--------	--------------------	--------

All prices are LIST

Model	Arm Options	1	COM 2	Upholstery Grade 3	4	5	6
MEHB02 swivel tilt	armless	525	540	555	570	595	630
	ZH fixed conference room	555	570	585	600	625	660
	FH fixed with pad	560	575	590	605	630	665
T	AT adj. T with pad	650	665	680	695	720	755
	Ships with CC01 hooded carpet casters and	CY14 height	cylinder				

Swivels 360°, pneumatic cylinder seat height adjustment, seat and back tilt as unit, tilt tension control, tilt free floats or locks in upright position.

Arm Options

HIGHBACK



ZH fixed conference room



FH fixed with pad



AT adj. T height adjustment w/BAP

Additional Options				
MODEL#	MELO BASIC	,		
MODEL#	<u>AD</u>	<u>U</u>		
CAL133	California Technical Bulletin 133	60		
HC01	Hard floor casters (set of 5)	41		

	Colored Mesh	
MODEL#	COLOR	ADD
MM001	Red	65
MM003	Green	65
MM005	Dk Gray	65
MM000	Black mesh is default	0

See www.melochair.com for actual mesh colors









Actual dimensions will vary depending on model and options selected. back width 20.5" back height 22" highback Dimensions: seat width 21" seat depth 21"

weignt:	appro	x. 36-38 ids	6.
COM Require	ements:	1 yard per	chair

TO ORDER, please specify:	model	arm	options	fabric pattern	fabric color	back mesh color	price
EXAMPLE	MEHB02	ZH	HC01	MOGULS	FLARE 2188	MM000	596





Weight: ME00

TO ORDER, please specify:

EXAMPLE

MIDBACK

HIGHBACK Most popular

Ships partially assembled.

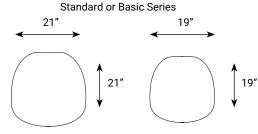
Poly Mesh Back 300 lb. Capacity Al						All price	es are LIST		
Model		Arm Options	Arm Pad Options (default pad in bold)	1	COM 2	Uphols 3	tery Grad 4	le 5	6
MEMB04	synchro tilt	armless	-	625	640	655	670	695	730
		DA drop away	BAP, BT	750	765	780	795	820	855
		ATS adj. T	BAP, BT	750	765	780	795	820	855
	I	ATS/AW adj. T	BAP, BT	765	780	795	810	835	870
		MAT/AW multi-function	-	825	840	855	870	895	930

Ships with CC07-SL black & silver non-hooded carpet casters and CY06 height cylinder

300 lb. Capacity All prices are LIST **Arm Pad Options** COM **Upholstery Grade** Model **Arm Options** 3 6 (default pad in bold) 2 MEHB04 synchro tilt 650 665 680 695 720 755 armless BAP, BT 775 790 805 845 880 **DA** drop away 820 ATS adj. T BAP, BT 775 790 805 820 845 880 ATS/AW adj. T BAP, **BT** 790 805 895 820 835 860 MAT/AW multi-function 850 920 955 865 880 895

Ships with CC07-SL non-hooded carpet casters and CY06 height cylinder

Melo Seat Sizes



Standard Petite Default unless otherwise specified Specify PTS



Stool version non-tilting. Seat height adjustment only.

FREIGHT PROGRAM 11 or fewer \$25 net per chair 12 or more **free** shipping



Mechanism Functions

Synchro Tilter

(2 paddles)

Swivels 360°, pneumatic cylinder seat height adjustment, synchronized tilt between seat and back, free floats in unlocked position, 4 position tilt lock, tilt tension control.



Arm Options

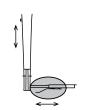
Synchro Tilter

(2 paddles)

Swivels 360°, pneumatic cylinder seat height adjustment, synchronized tilt between seat and back, free floats in unlocked position, 4 position tilt lock, tilt tension control.



ATS adj. T height adjustment (BT pad recommended)



ATS/AW adj. T includes height and width adjustment (BT pad recommended)



MAT/AW multi-function (no arm pad option)

Actual dimensions will vary depending on model and options selected.

seat height from floor 16"-23" (chair)

seat height from floor 24"-32" (stool)

back width 20.5" seat height Highback 22"

Midback 18"

Arm Pad Options



BT bullet arm pad (default pad if none specified)



BAP Buzz arm pad



	Additional Options	
MODEL#		<u>ADD</u>
CAL133	California Technical Bulletin 133	60
MF	Memory foam 1" top added to seat	105
EF	1" extra seat foam	46
SS (MESH)	Sliding seat depth adjustment (not available on stools)	87
GLBG	Stationary bell glides (set of 5) all black only	45
HC07	Hard floor casters (set of 5) all black only	46
*SP	Stool package includes 8" cylinder and "Sure Grip" footring. Seat height extends from 24"-32".	133
FR20	"Sure Grip" footring only	92
ALUM PKG	Includes: Base (BASE25-THA), Cylinder (CY02-CH),	219
	Casters (CCCH or HCCH)	
PETITE	Petite sized seat	N/C
PRMB SEAT	Pronto seat upgrade	60
PRP SEAT	Pronto petite seat upgrade	60

Additional Options

*When converting to a stool, the tilt feature is disengaged by the factory before shipping.

	Colored Mesh	
MODEL#	COLOR	ADD
MM001	Red	65
MM003	Green	65
MM005	Dk Gray	65
MM000	Black mesh is default	0







Dk Gray

Black

approx. 36-38 lbs. COM Requirements: 1 yard per chair

seat depth 21"

seat depth 19"

Dimensions: seat width 21"

Petite (PTS) seat width 19"

GSA Contract Holder

Rika® Chair Upholstered Seat/Mesh Back



- · Upholstered seat and black mesh back
- · Synchro tilt with 4 position lock
- Free floats in unlocked position
- Tilt tension adjustment
- Seat slider

- Adjustable lumbar support
- · Multifunction arms on chair
- · Height and width adjustable arms on stool
- Ships KD with assembly required

		300 lb. C	apacity			All pric	es are LIST
-1-1	Ota da Blanda		COM	Upł	nolstery (Grade	
odel	Stock Black	1	2	3	4	5	6
K-FAB	995	1105	1135	1165	1200	1255	1315

Ships with CC07 non-hooded carpet casters and CY08 height cylinder

300 lb. Capacity

All prices are LIST



Model		Stock Black List		
RIK-FAB-SP	seat height from floor 23"-31"	1128		
RIK-FAB-XSP	seat height from floor 25"-35"	1151		
Ships with CC07 non-hooded carpet casters and CY04 or CY05 height cylinder and 20" footring				

Stool version non-tilting. Seat height adjustment only.





Stock Black Stock Black Mesh Back





Optional Headrest

	Additional Options				
M	ODEL#		ADD		
RA	HR	Adj. headrest black mesh	130		
ВА	SE-PAB	Polished aluminum base (raises seat height)	130		
НС	07	Hard floor casters (set of 5)	46		

Actual dimensions will vary depending on model and options selected.

Dimensions:

seat width 20"-22.25" seat depth

back width 21" back height 23.5"

Stool 52 lbs.

seat height from floor 17"-20" with short cylinder (CY07)

18"-22" with standard cylinder

19"-24" with tall cylinder (CY09) If upgrading to PAB please add 1" to seat height.

Please specify if CY07 or CY09 is needed.

seat height from floor 23"-31" (stool) seat height from floor 25"-35" (extended stool)

Chair 45 lbs.

COM Requirements: 1 yard per chair

TO ORDER, please specify:	model	options	fabric pattern	fabric color	price
EXAMPLE	RIK-FAB	RAHR	MOGULS	FLARE 2188	1125





Rika® Chair All Mesh



- Black or gray mesh seat and back
- Synchro tilt with 4 position lock
- Free floats in unlocked position
- Tilt tension adjustment
- Seat slider

- Adjustable lumbar support
- · Multifunction arms on chair
- Height and width adjustable arms on stool
- Ships KD with assembly required

300 lb. Capacity All prices are LIST Model **Mesh Color** List RIK-B Black 1140 RIK-G 1140

Ships with CC07 non-hooded carpet casters and CY08 height cylinder



300 lb. Capacity All prices are LIST Model **Mesh Color** List RIK-B-SP seat height from floor 23"-31" 1273 Black RIK-B-XSP 1296 Black seat height from floor 25"-35"

Ships with CC07 non-hooded carpet casters and CY04 or CY05 height cylinder and 20" footring

Stool version non-tilting. Seat height adjustment only.





Black



Optional Headrest

	Additional Options	
MODEL#		ADD
RAHR	Adj. headrest black or gray mesh	130
BASE-PAB	Polished aluminum base (raises seat height)	130
HC07	Hard floor casters (set of 5)	46

Actual dimensions will vary depending on model and options selected.

20"-22.25" seat depth

back width 21" back height 23.5" seat height from floor 16"-19" with short cylinder (CY07)

17"-21" with standard cylinder 18"-23" with tall cylinder (CY09)

If upgrading to PAB please add 1" to seat height.

Please specify if CY07 or CY09 is needed.

seat height from floor 25"-35" (extended stool) seat height from floor 23"-31" (stool)

Chair 45 lbs. Stool 52 lbs

TO ORDER, please specify: model options **EXAMPLE** RIK-B RAHR 1270





Rika® Chair Genuine Leather Seat/Mesh Back






- Genuine leather seat and black mesh back
- Aluminum package
- 6 leather colors
- Synchro tilt with 4-position lock
- · Free floats in unlocked position
- Tilt tension adjustment
- Seat slider
- Adjustable lumbar support
- Multifunction arms
- Ships KD with assembly required

	300 lb. Capacity	All prices are LIST
Model	Leather Color	List
RIK-L-BK	Black	1290
RIK-L-LG	Light Gray	1290
RIK-L-DG	Dark Gray	1290
RIK-L-BN	Brown	1290
RIK-L-BE	Blue	1290
RIK-L-RD	Red	1290

Ships with CC07 non-hooded carpet casters and CY08 height cylinder

















Optional Headrest

Additional Options			
MODEL#		ADD	
RAHR	Adj. headrest black mesh	130	
BASE-PBB	Poly black base (reduces seat height)	NC	
HC07	Hard floor casters (set of 5)	46	

Actual dimensions will vary depending on model and options selected.

Dimensions:

back width 21" back height 23.5" seat width 20"-22.25" seat height from floor 18"-21" with short cylinder (CY07)

19"-23" with standard cylinder 20"-25" with tall cylinder (CY09)

If upgrading to RIK-PBB please subtract 1" from seat height.

Please specify if CY07 or CY09 is needed.

Weight: 46 lbs.

TO ORDER, please specify:	model	options	Price
EXAMPLE	RIK-L-BK	RAHR	1400





Ships partially assembled.



				300 lb. Capacity				All prices are LIST	
Model Arm Options		Arm Ontions		СОМ	Upholst	tery Grade			
Model		Arm Options		2	3	4	5	6	
<u>SN</u>	base chair includes	armless chair, plastic back	495	515	535	555	575	595	
		FA cantilevered fixed arms	525	545	565	585	605	625	

Ships with CC01 hooded carpet casters and CY13 height cylinder

Low back chair without armrest







Low back chair with fixed armrest





back rest support



back shell

	Additional Options	
MODEL#		<u>ADD</u>
URSEAT	Black urethane seat	60
XSP	Extended stool package	156
GLBG	Stationary bell glides (set of 5)	41
HC01	Hard floor casters (set of 5)	41
MSLC	Self-braking hard floor casters brake when unoccupied (set of 5)	69
MSRLC	Self-braking hard floor casters brake when occupied (set of 5) (use with plastic base only)	75
CAL133	California Technical Bulletin 133 Seat Seat & Back	60 120



TO ORDER, please specify:

EXAMPLE





Cantilevered Fixed

Extended Stool Package Seat height 22.5"-33"

Weight: approx. 24 lbs.

COM Requirements: Seat: .75 yards per chair

Back: .75 yards per chair

fabric pattern fabric color mode options price MOGULS SN FA MSLC **FLARE 2188** 594





Heavy Duty 24/7 Multi-Shift



Heavy duty components

• Basic or full function mechanism • CY02-HD2 height cylinder

• 5 prong 27" nylon base

Heavy duty CC01-HD casters

Partial assembly required

Built to last

						350 lb. Capaci	All pi	All prices are LIST	
Model		Arm Options	Arm Pad Options (default pad in bold)	1	2	COM 3	Upholste 4	ery Grade 5	6
BC01	basic task ratchet back	armless	-	1135	1175	1215	1275	1335	1395
Stool package available		DA drop away	BAP, BT	1260	1300	1340	1400	1460	1520
		AT/AW adj. T	BAP, BT	1260	1300	1340	1400	1460	1520
		AL adj. loop	-	1320	1360	1400	1460	1520	1580

350 lb. Capacity

All prices are LIST

			Arm Pad Options			СОМ	Upholste	ery Grade	
Model		Arm Options	(default pad in bold)	1	2	3	4	5	6
BC08	multi tilter ratchet back	armless	-	1265	1305	1345	1405	1465	1525
		DA drop away	BAP, BT	1390	1430	1470	1530	1590	1650
		AT/AW adj. T	BAP, BT	1390	1430	1470	1530	1590	1650
		AL adj. loop	-	1450	1490	1530	1590	1650	1710

Most popular	(recommended)		350 lb. Capacity All prices						
		Arm Pad Options			COM Upholstery Grade				
Model		Arm Options	(default pad in bold)	1	2	3	4	5	6
BC09	multi tilt ratchet back integrated seat slider	armless	-	1300	1340	1380	1440	1500	1560
		DA drop away	BAP, BT	1425	1465	1505	1565	1625	1685
		ΔT/ΔW adi T	RAP RT	1425	1465	1505	1565	1625	1685

1485

1525

1565

Actual dimensions will vary depending on model and options selected.

Dimensions: seat width 25" seat height from floor chair 19"-24" seat depth 23"

approx. 49 lbs. chair COM Requirements: 2 yards per chair

AL adj. loop

back width 22" back height 23"-25.5"

1625

TO ORDER, please specify: model arm pad back panel options fabric pattern fabric color price **EXAMPLE** BC08 MOGULS **FLARE 2188** 1450

Mechanism Functions

Basic Task - Heavy Duty Version

(1 paddle)

Swivels 360°, pneumatic cylinder seat height adjustment, back depth adjustment, internal ratchet back height adjustment.

Multi Tilter - Heavy Duty Version

Swivels 360°, pneumatic cylinder seat height

adjustment, seat and back tilt as unit, free floats in unlocked position, infinite position tilt

lock, tilt tension control, internal ratchet back height adjustment, infinite back angle adjust-



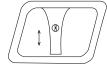
Arm Options

DA drop away



Arm Pad Options

BAP Buzz arm pad (default pad if none specified except for ATS)



AL adj. loop arm



BT bullet arm pad



AT/AW adj. T includes height and width adjustment

Multi Tilt w/Integrated Seat **Slider - Heavy Duty Version**

(4 paddles)

(3 paddles)

ment.

Swivels 360°, pneumatic cylinder seat height adjustment, seat and back tilt as unit, free floats in unlocked position, infinite position tilt lock, tilt tension control, internal ratchet back height adjustment, infinite back angle adjustment, side activated sliding seat pan.

Back Panel Options

Standard upholstered back panel. (DEFAULT)

Ballistic nylon back - recommended (no upcharge)

Bumper back trim – recommended (no upcharge) Choose from 6 colors. Refer to web site for selection.

Buzz Seating is not responsible for back panel wear or tear regardless of option chosen. For additional back wear protection, BB or BP is recommended. One option is provided without an additional upcharge. If both options are ordered a 45 list upcharge applies. Refer to web site for BP color selections.

DEFAULT IS SB UNLESS SPECIFIED OTHERWISE

Additional Options MODEL# <u>ADD</u> CAL133 California Technical Bulletin 133 140 GLBG 41 Stationary bell glides (set of 5) HC01-HD Hard floor casters (set of 5) 75 Self-braking hard floor casters MSLC 69 brake when unoccupied (set of 5) **MSRLC** Self-braking hard floor casters 75 brake when occupied (set of 5) FR20 "Sure Grip" footring only 92 SP-HD 196 Stool package

Warranty: Big & Tall Series

Standard published warranty terms and conditions apply with the following changes: 10 years on all components, 5 years on fabric and foam. If chairs are to be used for multi-shift applications which is defined as use exceeding 8 hours per day, 5 days per week, then multi-shift warranty applies: 5 years on components and 2 years on fabric and foam.



1685

1745

Big & Tall 500 lb. Series

Heavy Duty 24/7 Multi-Shift



32

- Heavy duty components
- Basic or full function mechanism
- 6 prong 27" steel base
- · Chair or stool

- Built to last Partial assembly required
- Heavy duty MSSHD casters

 CY02-SHD height cylinder 	•
--	---

Extended shipping time required.		
*Ships in 2 boxes on a skid via LTL.	500 lb. Capacity	All prices are LIST
	COM Unhalatory	Crada

Model			Arm Pad Options (default pad in bold)		COM Upholstery Grade						
		Arm Options		1	2	3	4	5	6		
BC01HD	basic task ratchet back	armless	-	1570	1610	1650	1710	1770	1830		
Stool package available		DA drop away	BAP, BT	1695	1735	1775	1835	1895	1955		
		AT/AW adj. T	BAP, BT	1695	1735	1775	1835	1895	1955		
		AL adj. loop	-	1755	1795	1835	1895	1955	2015		

50	0 lb.	Capa	ci

All prices are LIST

Model Arm 0			Arm Pad Options			сом	Upholste	ery Grade	
		Arm Options	(default pad in bold)	1	2	3	4	5	6
BC08HD	multi tilter ratchet back	armless	-	1700	1740	1780	1840	1900	1960
		DA drop away	BAP, BT	1825	1865	1905	1965	2025	2085
		AT/AW adj. T	BAP, BT	1825	1865	1905	1965	2025	2085
		AL adj. loop	-	1885	1925	1965	2025	2085	2145

Most popular (i	recommended)					500 lb. Сара	city	All p	rices are LIST
Model		Arm Options	Arm Pad Options (default pad in bold)	1	2	COM 3	Upholste 4	ery Grade 5	6
multi tilt ratchet back			(derauit pad in bold)				4		O .
BC09HD	integrated seat slider	armless	-	1735	1775	1815	1875	1935	1995
		DA drop away	BAP, BT	1860	1900	1940	2000	2060	2120
		AT/AW adj. T	BAP, BT	1860	1900	1940	2000	2060	2120
		AL adj. loop	-	1920	1960	2000	2060	2120	2180

Actual dimensions will vary depending on model and options selected.

Dimensions: seat width 25" seat height from floor chair 19"-24"

seat depth 23" approx. 79 lbs. heavy duty chair COM Requirements: 2 yards per chair

back width 22" back height 23"-25.5"

> FREIGHT PROGRAM 11 or fewer \$25 net per chair

TO ORDER, please specify: model arm pad back panel options fabric pattern fabric color price EXAMPLE BC08HD MOGULS **FLARE 2188** 1885

Mechanism Functions

Basic Task - Heavy Duty Version

(1 paddle)

Swivels 360°, pneumatic cylinder seat height adjustment, back depth adjustment, internal ratchet back height adjustment.

Multi Tilter - Heavy Duty Version Swivels 360°, pneumatic cylinder seat height adjustment, seat and back tilt as unit, free floats in unlocked position, infinite position tilt lock, tilt tension control, internal ratchet back height adjustment, infinite back angle adjust-



Arm Options

DA drop away



Arm Pad Options

BAP Buzz arm pad (default pad if none specified except for ATS)



AL adj. loop arm



BT bullet arm pad



AT/AW adj. T includes height and width adjustment

Multi Tilt w/Integrated Seat

Slider - Heavy Duty Version

(4 paddles)

ment.

Swivels 360°, pneumatic cylinder seat height adjustment, seat and back tilt as unit, free floats in unlocked position, infinite position tilt lock, tilt tension control, internal ratchet back height adjustment, infinite back angle adjustment, side activated sliding seat pan.

Back Panel Options

- Standard upholstered back panel. (DEFAULT)
- Ballistic nylon back recommended (no upcharge)
- Bumper back trim recommended (no upcharge) Choose from 6 colors. Refer to web site for selection.

Buzz Seating is not responsible for back panel wear or tear regardless of option chosen. For additional back wear protection, BB or BP is recommended. One option is provided without an additional upcharge. If both options are ordered a 45 list upcharge applies. Refer to web site for BP color selections.

DEFAULT IS SB UNLESS SPECIFIED OTHERWISE

Additional Options								
MODEL#		<u>ADD</u>						
CAL133	California Technical Bulletin 133	140						
GLBG	Stationary bell glides (set of 5)	41						
FR20	"Sure Grip" footring only	92						
SP-HD	Stool package (Rated for 350 lbs)	196						

Warranty: Big & Tall Series

Standard published warranty terms and conditions apply with the following changes: 10 years on all components, 5 years on fabric and foam. If chairs are to be used for multi-shift applications which is defined as use exceeding 8 hours per day, 5 days per week, then multi-shift warranty applies: 5 years on components and 2 years on fabric and foam.

12 or more **free** shipping 33

- Provides freedom of movement
- Heavy duty components
- Built to last
- Synchro mechanism
- Standard and heavy duty version
- Ballistic nylon
- Multi-surface casters
- Drop away arms
- Partial assembly required

Extended shipping time required.



			350 lb. Capacity	All prices are LIST
Model		Arm Options	Ballistic Nylon 3	
SH04	synchro/seat slider ratchet back	armless	1710	
19-23.5" seat heig	ht range.	DA drop away	1835	
		AL adj. loop	1900	

Ships with 5-prong 27" nylon base and CY02-HD2 height cylinder

57	5

500 lb. capacity

			500 lb. Capacity All prices are LIST
Model		Arm Options	Ballistic Nylon 3
SH04HD	synchro/seat slider ratchet back	armless	2085
19-23.5" seat height	19-23.5" seat height range.		2210
		AL adj. loop	2275

Ships with 6-prong 27" steel base and CY02-SHD height cylinder



		300 lb. Capacity	All prices are LIST
Model	Arm Options	Ballistic Nylon 3	
SH01HD-SP basic task ratchet back	armless	2200	
24.75" - 32" seat height range.	DA drop away	2325	
	AL adj. loop	2385	

Ships with 6-prong 27" steel base and heavy duty multi-surface casters

Stool Version 300 lb. capacity

Actual dimensions will vary depending on model and options selected. back width 22" back height range 24"-29"

seat width 22" seat depth 21"-23.5" approx. 59 lbs. chair Weight:

approx. 90 lbs. heavy duty chair









TO ORDER, please specify: model options fabric color price EXAMPLE SH04HD DA BLUE 2210

Mechanism Functions

Synchro Tilter -**Heavy Duty Version**

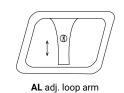
(2 paddles)

Swivels 360°, pneumatic cylinder seat height adjustment, synchronized tilt between seat and back, free floats in unlocked position, 4 position tilt lock, tilt tension control, internal 5" ratchet back height adjustment, integrated seat slider.

Arm Options



DA drop away



Arm Pad

BAP Buzz arm pad

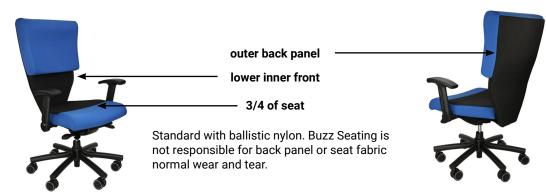
BB Ballistic nylon back standard

Buzz Seating is not responsible for back panel wear or tear.

Back Panel Options

Additional Options MODEL# California Technical Bulletin 133





Warranty: Shield Series

Standard published warranty terms and conditions apply with the following changes: 10 years on all components, 5 years on fabric and foam. If chairs are to be used for multi-shift applications which is defined as use exceeding 8 hours per day, 5 days per week, then multi-shift warranty applies: 5 years on components and 2 years on fabric and foam.



35

seat height range, chair 19.5"-24"

seat height range, stool 24.75"-32"

Ships partially assembled.

Poly Mesh Back					350 lb. Capacity				All prices are LIST	
Model		Arm Options	Arm Ontions Arm Pad Options		СОМ		stery Grad			
			(default pad in bold)	1	2	3	4	5	6	
PRM04HD	synchro tilt fixed back	armless	-	855	875	895	915	945	985	
HIGHBACK		DA drop away	BAP, BT	980	1000	1020	1040	1070	1110	
HIGHBACK	ATS adj. T	BAP, BT	980	1000	1020	1040	1070	1110		
	ATS/AW adj. T	BAP, BT	995	1015	1035	1055	1085	1125		
	MAT/AW multi-function		1055	1075	1095	1115	1145	1185		

Upgrades include: Heavy density seat foam with memory foam topper

Ships with CC07-SL non-hooded carpet casters and CY06 height cylinder

Mechanism Functions

Synchro Tilter

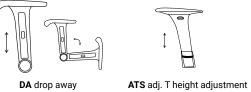
(2 paddles)

Swivels 360°, pneumatic cylinder seat height adjustment, synchronized tilt between seat and back, free floats in unlocked position, 4 position tilt lock, tilt tension control.

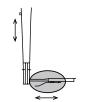
Arm Options

MAT/AW multi-function

(no arm pad option)



DA drop away



ATS/AW adj. T includes height and width adjustment





BAP Buzz arm pad (default pad if none specified except for ATS)



BT bullet arm pad (recommended & default for ATS)

	Additional Options	
MODEL#		<u>ADD</u>
CAL133	California Technical Bulletin 133	60
EF	1" extra seat foam	46
SS (MESH)	Sliding seat depth adjustment (Not available on stools. AW (adj. width arm brackets) cannot be included if SS (sliding seat depth adjustment) is ordered)	87
GLBG	Stationary bell glides (set of 5)	41
HC07	Hard floor casters (set of 5)	46
*SP	Stool package includes 8" cylinder and "Sure Grip" footring. Seat height extends from 24"-32".	133
FR20	"Sure Grip" footring	92

*When converting to a stool, the tilt feature is disengaged by the factory before shipping.

Warranty: 24/7 Multi-Shift Series

Standard published warranty terms and conditions apply with the following changes: 5 years on all components and 2 years on fabric and foam.

Actual dimensions will vary depending on model and options selected. Dimensions: seat width 21" back width 20.5" seat depth 21" back height 22"

seat height from floor 16"-23" approx. 40 lbs.

Weight: COM Requirements: 1 yard per chair

TO ORDER, please specify: fabric color model arm pad options fabric pattern price PRM04HD ATS EF ANCHORAGE 1026 EXAMPLE BT ONYX



Upholstered seat

- · Infinite angle lock
- Tension adjustment

- · Weight activated locking casters
- Partial assembly required



All prices are LIST

M-4-1			COM	Upholstery Grade				
Model		1	2	3	4	5	6	
PR00-CY05	10" cylinder only	885	900	915	930	950	980	
PR00-XSP	10" cylinder and foot ring	980	995	1010	1025	1045	1075	

Ships with MSRLC hooded multipurpose casters

Additional Options							
MODEL#		<u>ADD</u>					
CAL133	California Technical Bulletin 133	60					
GLBG	Stationary bell glides (set of 5)	N/C					





20" Footring

Actual dimensions will vary depending on model and options selected.

Dimensions: seat width 18"

seat depth 16" seat height from floor 26"-36"

approx. 29 lbs. COM Requirements: 1 yard per chair

TO ORDER, please specify: fabric pattern model options fabric color price EXAMPLE PR00-XSP MOGULS **FLARE 2188** GLBG 980





Pronto Bantam Series



• For the person 4'10" or smaller

Proportionally scaled seat and back

Convex back

• 4" seat foam

Soft and supple sit

Partial assembly required

	1 .			300 lb. Capacity			All prices are LIS		
Model		Arm Pad Options Arm Options (default pad in hold)		COM	Uphol	stery Grad	le		
		Aim options	(default pad in bold)	1	2	3	4	5	6
<u>PRB01</u>	basic task fixed back	armless	-	535	575	615	670	725	780
Use for basic tas Simple adjustme	k and minimal use situations.	DA drop away	BAP, BT	660	700	740	795	850	905
Simple adjustine	ents.	AT adj. T	BAP, BT	660	700	740	795	850	905
		ATS adj. T	BAP, BT	660	700	740	795	850	905
		MAT multi-function		680	720	760	815	870	925

Ships with CC01 hooded carpet casters and CY01 height cylinder

			3	300 lb. Capacity			All prices are LIST		
Madal	A O 1:	Arm Pad Options		СОМ	Uphol	stery Grad	de		
Model	Arm Options	(default pad in bold)	1	2	3	4	5	6	
PRB02 swivel tilter ratchet back	armless	-	580	620	660	715	770	825	
Great for mid management, conference and meeting applications. Simple	221 41 0 1 411 41	BAP , BT	705	745	785	840	895	950	
ments.	AT/AW adj. T	BAP, BT	705	745	785	840	895	950	
	ATS adj. T	BAP, BT	705	745	785	840	895	950	
	ATS/AW adj. T	BAP, BT	725	765	805	860	915	970	
	MAT/AW multi-fu	nction -	780	820	860	915	970	1025	

Ships with CC01 hooded carpet casters and CY01 height cylinder

				300 lb. Capacity			All prices are LIST		
			Arm Pad Options		СОМ	Uphol	stery Grade		
Model		Arm Options	(default pad in bold)	1	2	3	4	5	6
PRB03	posture back ratchet back	armless	-	645	685	725	780	835	890
	cal use and tasking situations	DA drop away	BAP, BT	770	810	850	905	960	1015
that require sor for stools.	ne adjustability. Ideal control	AT/AW adj. T	BAP, BT	770	810	850	905	960	1015
**AW (adj. width arm brackets) cannot be included with PRB03 series if SS (sliding seat depth adjustment) is ordered.		ATS adj. T	BAP, BT	770	810	850	905	960	1015
		ATS/AW adj. T	BAP, BT	790	830	870	925	980	1035
		MAT/AW multi-function	-	845	885	925	980	1035	1090

Ships with CC01 hooded carpet casters and CY01 height cylinder

Actual dimensions will vary depending on model and options selected.

Dimensions: seat width 16"

seat depth 14"

14"-17"

seat height from floor

back width 16" back height 19"-22" Weight: 45 lbs.

COM Requirements: 2 yards per chair

FREIGHT PROGRAM 11 or fewer \$25 net per chair 12 or more **free** shipping

TO ORDER, please specify: model arm pad back panel options fabric pattern fabric color price **EXAMPLE** PRB03 AT/AW SB MF MOGULS **FLARE 2188** 875

> NOTE: Pronto Bantam ships standard with a CY01 lower seat height 3" travel cylinder. Optional 5" travel CY02 available without upcharge and must be specified.

Mechanism Functions

Basic Task

Swivel Tilter

back height adjustment.

Posture Back

(2 paddles)

adjustment.

(1 paddle)

(1 paddle)

Swivels 360°, pneumatic cylinder seat height adjustment, back depth adjustment.

Swivels 360°, pneumatic cylinder seat

height adjustment, seat and back tilt as

unit, tilt tension control, tilt free floats or locks in upright position, internal ratchet

Swivels 360°, pneumatic cylinder seat height adjustment, infinite back angle

adjustment, internal ratchet back height

Arm Options



DA drop away



BAP Buzz arm pad (default pad if none specified except for ATS)

BT bullet arm pad



AT/AW adj. T includes height and width adjustment



ATS adj. T height adjustment



ATS/AW adj. T includes



Arm Pad Options Back Panel Options

SB Standard upholstered back panel. (DEFAULT)

Ballistic nylon back - recommended (no upcharge)

Bumper back trim – recommended (no upcharge) Choose from 6 colors. Refer to web site for selection.

Buzz Seating is not responsible for back panel wear or tear regardless of option chosen. For additional back wear protection, BB or BP is recommended. One option is provided without an additional upcharge. If both options are ordered a 45 list upcharge applies. Refer to web site for BP color selections.

ADD

115

92

39

DEFAULT IS SB UNLESS SPECIFIED OTHERWISE

Additional Options MODEL# CAL133 California Technical Bulletin 133 1" layer memory foam over

MF 105 upgraded high density foam seat EF 1" extra seat foam 46 GLBG Stationary bell glides (set of 5) 41 HC01 Hard floor/multisurface casters (set of 5) 41 MSLC Self-braking hard floor casters 69 brake when unoccupied (set of 5) MSRLC Self-braking hard floor casters 75 brake when occupied (set of 5)

"Sure Grip" footring

FOOTNOTE:

FR20

** AW (adj. width arm brackets) cannot be included with PRB03 series if SS (sliding seat depth adjustment) is ordered.

height and width adjustment



MAT/AW multi-function (no arm pad option)

Pronto Bantam Series Smaller Than Petite



- For the person 4'10" or smaller
- Proportionally scaled seat and back
- Convex back

- 4" seat foam
- Soft and supple sit
- · Partial assembly required

			300 lb. Capacity				All prices are LIS		
		Arm Pad Options		СОМ	Uphol	stery Grac	le		
Model	Arm Options	(default pad in bold)	1	2	3	4	5	6	
PRB04 synchro tilter ratchet back	armless	-	645	685	725	780	835	890	
Smooth and simple ride. Synchronize		BAP, BT	770	810	850	905	960	1015	
movement between seat and back. A application.	AT/AW adj. T	BAP , BT	770	810	850	905	960	1015	
**AW (adj. width arm brackets) cannot	_{be} ATS adj. T	BAP, BT	770	810	850	905	960	1015	
included with PRB24 series if SS (sliding se depth adjustment) is ordered.	ATS/AW adj. T	BAP, BT	790	830	870	925	980	1035	
	MAT/AW multi-function	-	845	885	925	980	1035	1090	

Ships with CC01 hooded carpet casters and CY01 height cylinder

					300 lb. Ca	All price	es are LIST		
			Arm Pad Options		COM	Uphols	stery Grade		
Model		Arm Options	(default pad in bold)	1	2	3	4	5	6
PRB08	multi tilter ratchet back	armless	-	785	825	865	920	975	1030
Use in applications that require maximum		DA drop away	BAP, BT	910	950	990	1045	1100	1155
ergonomic control.	purpose full 6 function Recommended for its	AT/AW adj. T	BAP, BT	910	950	990	1045	1100	1155
infinite range and ea	se of adjustments.	ATS adj. T	BAP, BT	910	950	990	1045	1100	1155
		ATS/AW adj. T	BAP, BT	930	970	1010	1065	1120	1175
		MAT/AW multi-function	-	985	1025	1065	1120	1175	1230

Ships with CC01 hooded carpet casters and CY01 height cylinder

Most nonular (recommended)

40

Most popular	popular (recommended)					300 lb. Capacity					
Model		Arm Options	Arm Pad Options		СОМ	Upholstery Grade					
oue.		7 iiii Optiono	(default pad in bold)	1	2	3	4	5	6		
PRB09	multi tilt ratchet back integrated seat slider	armless	-	810	850	890	945	1000	1055		
,	application. An all inclusive	DA drop away	BAP, BT	935	975	1015	1070	1125	1180		
ratchet back h	ue price. Includes an internal neight adjustment and seat	AT adj. T	BAP, BT	935	975	1015	1070	1125	1180		
slider.		ATS adj. T	BAP, BT	935	975	1015	1070	1125	1180		
		MAT multi-function	-	1010	1050	1090	1145	1200	1255		

Ships with CC01 hooded carpet casters and CY01 height cylinder

Actual dimensions will vary depending on model and options selected.

Dimensions: seat width 16" seat height from floor back width 16" back height 19"-22" 14"-17" seat depth 14"

Weight: 45 lbs. COM Requirements: 2 yards per chair



TO ORDER, please specify: model arm pad back panel options fabric pattern fabric color price **EXAMPLE** PRB08 MOGULS **FLARE 2188** 910

> NOTE: Pronto Bantam ships standard with a CY01 lower seat height 3" travel cylinder. Optional 5" travel CY02 available without upcharge and must be specified.

Mechanism Functions

Synchro Tilter

Multi Tilter

(3 paddles)

adiustment.

(2 paddles) Swivels 360°, pneumatic cylinder seat height adjustment, synchronized tilt between seat and back, free floats in unlocked position, 3 position tilt lock, tilt tension control, internal ratchet back height adjustment.

Swivels 360°, pneumatic cylinder seat height adjustment, seat and back tilt as unit, free floats in unlocked position, infinite position tilt lock, tilt tension control, internal ratchet back height adjustment, infinite back angle

Multi Tilt w/Integrated

Swivels 360°, pneumatic cylinder seat

height adjustment, seat and back tilt

as unit, free floats in unlocked position, infinite position tilt lock, tilt tension control, internal ratchet back height adjustment, infinite back angle adjustment, side activated sliding seat pan.

Seat Slider

(4 paddles)

Arm Options



DA drop away



BAP Buzz arm pad (default pad if none specified except for ATS)

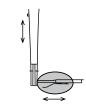
BT bullet arm pad



AT/AW adj. T includes height and width adjustment



ATS adj. T height adjustment



ATS/AW adj. T includes height and width adjustment



MAT/AW multi-function (no arm pad option)

Arm Pad Options

- SB Standard upholstered back panel. (DEFAULT)
- Ballistic nylon back recommended (no upcharge)
- Bumper back trim recommended (no upcharge) Choose from 6 colors. Refer to web site for selection.

Back Panel Options

Buzz Seating is not responsible for back panel wear or tear regardless of option chosen. For additional back wear protection, BB or BP is recommended. One option is provided without an additional upcharge. If both options are ordered a 45 list upcharge applies. Refer to web site for **BP** color selections.

DEFAULT IS SB UNLESS SPECIFIED OTHERWISE

	Additional Options	
MODEL#		ADD
CAL133	California Technical Bulletin 133	115
MF	1" layer memory foam over upgraded high density foam seat	105
EF	1" extra seat foam	46
GLBG	Stationary bell glides (set of 5)	41
HC01	Hard floor/multisurface casters (set of 5)	41
MSLC	Self-braking hard floor casters brake when unoccupied (set of 5)	69
MSRLC	Self-braking hard floor casters brake when occupied (set of 5)	75
FR20	"Sure Grip" footring	92
	arm brackets) cannot be included with PRE	308 serie:

if SS (sliding seat depth adjustment) is ordered.



- Sized for the petite individual
- Proportionally scaled seat and back
- Convex back

- 4" seat foam
- Soft and supple sit
- · Partial assembly required

	<i>3</i> •			300 lb. Capacity				All prices are LIST		
Model		A Outinus	Arm Pad Options		COM	Uphol	stery Grad	e		
		Arm Options (default pad in bo	(default pad in bold)	1	2	3	4	5	6	
PRP01	basic task fixed back	armless	-	545	585	625	680	735	790	
	k and minimal use situations.	DA drop away	BAP, BT	670	710	750	805	860	915	
Simple adjustme	nts.	AT adj. T	BAP, BT	670	710	750	805	860	915	
Stool options available on PRP01		ATS adj. T	BAP, BT	670	710	750	805	860	915	
		MAT multi-function	-	745	785	825	880	935	990	

Ships with CC01 hooded carpet casters and CY01 height cylinder

					300 lb. Ca	All price	es are LIST		
Model		Arm Ontions	Arm Pad Options		СОМ	•	stery Grad		
Model		Aim options	(default pad in bold)	1	2	3	4	5	6
PRP02	swivel tilter ratchet back	armless	-	590	630	670	725	780	835
Great for mid management, conference room		DA drop away	BAP, BT	715	755	795	850	905	960
ments.	pplications. Simple adjust-	AT/AW adj. T	BAP, BT	715	755	795	850	905	960
		ATS adj. T	BAP, BT	715	755	795	850	905	960
		ATS/AW adj. T	BAP, BT	735	775	815	870	925	980
		MAT/AW multi-function	-	790	830	870	925	980	1035

Ships with CC01 hooded carpet casters and CY01 height cylinder

					300 lb. Ca		All prices are LIS		
			Arm Pad Options		COM	Upholstery Grade			
Model		Arm Options	(default pad in bold)	1	2	3	4	5	6
PRP03	posture back ratchet back	armless	-	655	695	735	790	845	900
Perfect for clerical use and tasking situations that require some adjustability. Ideal control		DA drop away	BAP, BT	780	820	860	915	970	1025
for stools.	adjustability. Ideal control	AT/AW adj. T	BAP, BT	780	820	860	915	970	1025
		ATS adj. T	BAP, BT	780	820	860	915	970	1025
Stool options available on PRP03		ATS/AW adj. T	BAP, BT	800	840	880	935	990	1045
		MAT/AW multi-function	-	855	895	935	990	1045	1100

Ships with CC01 hooded carpet casters and CY01 height cylinder

Actual dimensions will vary depending on model and options selected.

Dimensions: seat width 18" seat depth 16"

GSA Contract Holder

15.5"-19"

seat height from floor back width 17" back height 19"-22" Weight: 47 lbs.

COM Requirements: 2 yards per chair

FREIGHT PROGRAM 11 or fewer \$25 net per chair 12 or more **free** shipping

TO ORDER, please specify:	model	arm	arm pad	back panel	options	fabric pattern	fabric color	price
EXAMPLE	PRP01	AT/AW	BAP	SB	SP	MOGULS	FLARE 2188	803

NOTE: Pronto Petite ships standard with a CY01 lower seat height 3" travel cylinder. Optional 5" travel CY02 available without upcharge and must be specified.

Mechanism Functions

Basic Task

Swivel Tilter

back height adjustment.

Posture Back (2 paddles)

adjustment.

(1 paddle)

(1 paddle)

Swivels 360°, pneumatic cylinder seat height adjustment, back depth adjust-

Swivels 360°, pneumatic cylinder seat height adjustment, seat and back tilt as unit, tilt tension control, tilt free floats or locks in upright position, internal ratchet

Swivels 360°, pneumatic cylinder seat height adjustment, infinite back angle

adjustment, internal ratchet back height



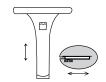




Arm Pad Options

BAP Buzz arm pad (default pad if none specified except for ATS)

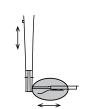
BT bullet arm pad



AT/AW adi. T includes height and width adjustment



ATS adj. T height adjustment



ATS/AW adj. T includes height and width adjustment



MAT/AW multi-function (no arm pad option)

Back Panel Options

- SB Standard upholstered back panel. (DEFAULT)
- Ballistic nylon back recommended (no upcharge)
- Bumper back trim recommended (no upcharge) Choose from 6 colors. Refer to web site for selection.

Buzz Seating is not responsible for back panel wear or tear regardless of option chosen. For additional back wear protection, BB or BP is recommended. One option is provided without an additional upcharge. If both options are ordered a 45 list upcharge applies. Refer to web site for **BP** color selections.

DEFAULT IS SB UNLESS SPECIFIED OTHERWISE

	Additional Options	
MODEL#		ADD
CAL133	California Technical Bulletin 133	115
MF	1" layer memory foam over upgraded high density foam seat	105
EF	1" extra seat foam	46
GLBG	Stationary bell glides (set of 5)	41
HC01	Hard floor/multisurface casters (set of 5)) 41
MSLC	Self-braking hard floor casters brake when unoccupied (set of 5)	69
MSRLC	Self-braking hard floor casters brake when occupied (set of 5)	75
SP	Stool package (with PRP01, PRP03 controls only). Includes 8" cylinder and "Sure Grip" footring. Seat height extends from 20"-28".	133
XSP	Ext. stool package (with PRP01, PRP03 controls only). Includes 10" cylinder and "Sure Grip" footring. Seat height extends from 22"-32".	156
FR20	"Sure Grip" footring	92
FOOTNOTE: ** AW (adj. widt	th arm brackets) cannot be included with PR	P03

series if SS (sliding seat depth adjustment) is ordered.

All prices are LIST



- Sized for the petite individual
- Proportionally scaled seat and back
- Convex back

- 4" seat foam
- Soft and supple sit
- Partial assembly required

300 lb. Capacity

								· pe.	
Model		Arm Options Arm Options (default pad in bold)		1	СОМ	le	6		
			(deradit pad ili bold)		2	3	4	5	0
PRP04	synchro tilter ratchet back	armless	-	655	695	735	790	845	900
Smooth and simple ride. Synchroniz		DA drop away	BAP, BT	780	820	860	915	970	1025
application.	veen seat and back. Any	AT/AW adj. T	BAP , BT	780	820	860	915	970	1025
**AW (adj. width arm brackets) cannot		ATS adj. T	BAP, BT	780	820	860	915	970	1025
included with PRI depth adjustment	P04 series if SS (sliding seat t) is ordered.	ATS/AW adj. T	BAP, BT	800	840	880	935	990	1045
		MAT/AW multi-function	-	855	895	935	990	1045	1100

Ships with CC01 hooded carpet casters and CY01 height cylinder

					300 lb. Ca	All prices are LIST			
			Arm Pad Options		СОМ	Uphols	stery Grad	е	
Model		Arm Options	(default pad in bold)	1	2	3	4	5	6
PRP08	multi tilter ratchet back	armless	-	795	835	875	930	985	1040
Use in applications that require maximum		DA drop away	BAP, BT	920	960	1000	1055	1110	1165
ergonomic conti	ultipurpose full 6 function rol. Recommended for its	AT/AW adj. T	BAP, BT	920	960	1000	1055	1110	1165
infinite range and	ease of adjustments.	ATS adj. T	BAP, BT	920	960	1000	1055	1110	1165
		ATS/AW adj. T	BAP, BT	940	980	1020	1075	1130	1185
		MAT/AW multi-function	-	995	1035	1075	1130	1185	1240

Ships with CC01 hooded carpet casters and CY01 height cylinder

Most popular	r (recommended)				All price	All prices are LIST			
Model		Arm Options Arm Pad Options (default pad in bold)		СОМ	Upholstery Grade		е		
Model			(default pad in bold)	1	2	3	4	5	6
PRP09	multi tilt ratchet back integrated seat slider	armless	-	820	860	900	955	1010	1065
,	application. An all inclusive	DA drop away	BAP , BT	945	985	1025	1080	1135	1190
ratchet back h	ue price. Includes an internal neight adjustment and seat	AT adj. T	BAP , BT	945	985	1025	1080	1135	1190
slider.		ATS adj. T	BAP, BT	945	985	1025	1080	1135	1190
		MAT multi-function	-	1020	1060	1100	1155	1210	1265

Ships with CC01 hooded carpet casters and CY01 height cylinder

Actual dimensions will vary depending on model and options selected.

Dimensions: seat width 18" seat depth 16"

15.5"-19"

seat height from floor back width 17" back height 19"-22" Weight: 47 lbs.

COM Requirements: 2 yards per chair

FREIGHT PROGRAM 11 or fewer \$25 net per chair 12 or more **free** shipping

TO ORDER, please specify:	model	arm	arm pad	back panel	options	fabric pattern	fabric color	price
EXAMPLE	PRP08	DA	BAP	SB	EF	MOGULS	FLARE 2188	966

NOTE: Pronto Petite ships standard with a CY01 lower seat height 3" travel cylinder. Optional 5" travel CY02 available without upcharge and must be specified.

Mechanism Functions

Synchro Tilter

Multi Tilter (3 paddles)

adiustment.

Multi Tilt w/Integrated

Swivels 360°, pneumatic cylinder seat

height adjustment, seat and back tilt as unit, free floats in unlocked position, infinite position tilt lock, tilt tension control, internal ratchet back height adjustment, infinite back angle adjustment, side activated sliding seat pan.

Seat Slider

(4 paddles)

(2 paddles) Swivels 360°, pneumatic cylinder seat height adjustment, synchronized tilt between seat and back, free floats in unlocked position, 3 position tilt lock, tilt tension control, internal ratchet back height adjustment.

Swivels 360°, pneumatic cylinder seat height adjustment, seat and back tilt as unit, free floats in unlocked position, infinite position tilt lock, tilt tension control, internal ratchet back height adjustment, infinite back angle



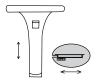
Arm Options

DA drop away



Arm Pad Options

(default pad if none specified except for ATS)

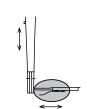


AT/AW adj. T includes height and width adjustment





ATS adj. T height adjustment



ATS/AW adj. T includes height and width adjustment



MAT/AW multi-function (no arm pad option)

Back Panel Options

- SB Standard upholstered back panel. (DEFAULT)
- Ballistic nylon back recommended (no upcharge)
- Bumper back trim recommended (no upcharge) Choose from 6 colors. Refer to web site for selection.

Buzz Seating is not responsible for back panel wear or tear regardless of option chosen. For additional back wear protection, BB or BP is recommended. One option is provided without an additional upcharge. If both options are ordered a 45 list upcharge applies. Refer to web site for **BP** color selections.

DEFAULT IS SB UNLESS SPECIFIED OTHERWISE

Additional Options

MODEL#		<u>ADD</u>
CAL133	California Technical Bulletin 133	115
MF	1" layer memory foam over upgraded high density foam seat	105
EF	1" extra seat foam	46
GLBG	Stationary bell glides (set of 5)	41
HC01	Hard floor/multisurface casters (set of 5)	41
MSLC	Self-braking hard floor casters brake when unoccupied (set of 5)	69
MSRLC	Self-braking hard floor casters brake when occupied (set of 5)	75
FR20	"Sure Grip" footring	92
FOOTNOTE:		

** AW (adj. width arm brackets) cannot be included with PRP04 series if SS (sliding seat depth adjustment) is ordered.

Pronto Midback Series



Use for basic task and minimal use situations.

Stool options available on PRMB01

PRMB01

Simple adjustments.

- · Accommodates most individuals as a mid-sized chair
- Proportionally scaled seat and back
- Convex back

- 4" seat foam
- Soft and supple sit
- Partial assembly required

	300 lb. Сарасity						All prices are LIST	
	Arm Pad Options		COM	Uphol	stery Grade			
Arm Options	(default pad in bold)	1	2	3	4	5	6	
armless	-	565	605	645	700	755	810	
DA drop away	BAP, BT	690	730	770	825	880	935	
AT/AW adj. T	BAP, BT	690	730	770	825	880	935	
ATS adj. T	BAP, BT	690	730	770	825	880	935	
ATS/AW adj. T	BAP, BT	710	750	790	845	900	955	
MAT/AW multi-function	-	765	805	845	900	955	1010	

Ships with CC01 hooded carpet casters and CY02 height cylinder

			300 lb. Capacity			All price	es are LIST	
		Arm Pad Options		СОМ	Uphol	stery Grad	е	
Model	Arm Options	(default pad in bold)	1	2	3	4	5	6
PRMB02 swivel tilter ratchet back	armless	-	610	650	690	745	800	855
Great for mid management, conference	DA drop away	BAP, BT	735	775	815	870	925	980
room and meeting applications. Simple adjustments.	AT/AW adj. T	BAP, BT	735	775	815	870	925	980
	ATS adj. T	BAP, BT	735	775	815	870	925	980
	ATS/AW adj. T	BAP, BT	755	795	835	890	945	1000
	MAT/AW multi-function	-	810	850	890	945	1000	1055

Ships with CC01 hooded carpet casters and CY02 height cylinder

				300 lb. Capacity			All price	All prices are LIST	
Model		Arm Options	Arm Pad Options		COM	Uphol	stery Grade	е	
Model		Arm Options	(default pad in bold)	1	2	3	4	5	6
PRMB03	posture back ratchet back	armless	-	675	715	755	810	865	920
	I use and tasking situations	DA drop away	BAP, BT	800	840	880	935	990	1045
for stools.	e adjustability. Ideal control	AT/AW adj. T	BAP, BT	800	840	880	935	990	1045
		ATS adj. T	BAP, BT	800	840	880	935	990	1045
Stool options available on PRMB03		ATS/AW adj. T	BAP, BT	820	860	900	955	1010	1065
		MAT/AW multi-function	-	875	915	955	1010	1065	1120

Ships with CC01 hooded carpet casters and CY02 height cylinder

Actual dimensions will vary depending on model and options selected.

Dimensions: seat width 21" seat depth 19.5"

seat height from floor 16"-21"

back width 20" back height 20.5"-23.5" Weight: 49 lbs.

COM Requirements: 2 yards per chair

FREIGHT PROGRAM 11 or fewer \$25 net per chair 12 or more **free** shipping

TO ORDER, please specify: model arm pad back panel options fabric pattern fabric color price **EXAMPLE** PRMB02 MOGULS **FLARE 2188** 715

Mechanism Functions

Basic Task

(1 paddle)

Swivels 360°, pneumatic cylinder seat height adjustment, back depth adjustment.

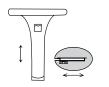






Arm Pad Options

(default pad if none specified except for ATS)



AT/AW adj. T includes height and width adjustment



Swivel Tilter

Posture Back (2 paddles)

adjustment.

(1 paddle)

Swivels 360°, pneumatic cylinder seat height adjustment, seat and back tilt as unit, tilt tension control, tilt free floats or locks in upright position, internal ratchet back height adjustment.

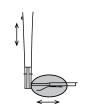
Swivels 360°, pneumatic cylinder seat

height adjustment, infinite back angle

adjustment, internal ratchet back height



ATS adj. T height adjustment



ATS/AW adj. T includes height and width adjustment



MAT/AW multi-function (no arm pad option)

Back Panel Options

- SB Standard upholstered back panel. (DEFAULT)
- Ballistic nylon back recommended (no upcharge)
- Bumper back trim recommended (no upcharge) Choose from 6 colors. Refer to web site for selection.

Buzz Seating is not responsible for back panel wear or tear regardless of option chosen. For additional back wear protection, BB or BP is recommended. One option is provided without an additional upcharge. If both options are ordered a 45 list upcharge applies. Refer to web site for **BP** color selections.

DEFAULT IS SB UNLESS SPECIFIED OTHERWISE

Additional Options

	Additional Options	
MODEL#		<u>ADD</u>
CAL133	California Technical Bulletin 133	115
MF	1" layer memory foam over upgraded high density foam seat	105
EF	1" extra seat foam	46
ss	Sliding seat depth adjustment (not available with PRMB01 , PRMB02 & stools)	98
GLBG	Stationary bell glides (set of 5)	41
HC01	Hard floor/multisurface casters (set of 5)	41
MSLC	Self-braking hard floor casters brake when unoccupied (set of 5)	69
MSRLC	Self-braking hard floor casters brake when occupied (set of 5)	75
SP	Stool package (with PRMB01 , PRMB03 controls only). Includes 8" cylinder and "Sure Grip" footring. Seat height extends from 20"-28".	133
XSP	Ext. stool package (with PRMB01 , PRMB03 controls only). Includes 10" cylinder and "Sure Grip" footring. Seat height extends from 22"-32".	156
FR20	"Sure Grip" footring	92

Pronto Midback Series



Smooth and simple ride. Synchronized

movement between seat and back. Any

**AW (adj. width arm brackets) cannot be

seat depth adjustment) is ordered.

included with PRMB04 series if SS (sliding

PRMB04

application.

- · Accommodates most individuals as a mid-sized chair
- Proportionally scaled seat and back
- Convex back

- 4" seat foam
- Soft and supple sit
- Partial assembly required

			300 lb. Caj	All price	All prices are LIST		
Arm Options	Arm Pad Options (default pad in bold)	1	COM Upholstery Grade 1 2 3 4				
armless	-	675	715	755	810	865	920
DA drop away	BAP , BT	800	840	880	935	990	1045
AT/AW adj. T	BAP, BT	800	840	880	935	990	1045
ATS adj. T	BAP, BT	800	840	880	935	990	1045
ATS/AW adj. T	BAP, BT	820	860	900	955	1010	1065
MAT/AW multi-function	-	875	915	955	1010	1065	1120

Ships with CC01 hooded carpet casters and CY02 height cylinder

				300 lb. Capacity			All price	es are LIST		
Model Arm (Arm Pad Options		СОМ	Upholstery Grade		е		
		Arm Options	(default pad in bold)	1	2	3	4	5	6	
PRMB08	multi tilter ratchet back	armless	-	815	855	895	950	1005	1060	
Use in applications that require maximum		DA drop away	BAP, BT	940	980	1020	1075	1130	1185	
ergonomic contro	purpose full 6 function I. Recommended for its	AT/AW adj. T	BAP, BT	940	980	1020	1075	1130	1185	
infinite range and	ease of adjustments.	ATS adj. T	BAP, BT	940	980	1020	1075	1130	1185	
		ATS/AW adj. T	BAP, BT	960	1000	1040	1095	1150	1205	
		MAT/AW multi-function	-	1015	1055	1095	1150	1205	1260	

Ships with CC01 hooded carpet casters and CY02 height cylinder

Most popular (recommended)
----------------	--------------

Most popular (recommended)			300 lb. Capacity				All price	All prices are LIST	
			Arm Pad Options		СОМ	Uphols	stery Grad	е	
Model		Arm Options	(default pad in bold)	1	2	3	4	5	6
PRMB09 multi tilt ratchet back integrated seat slider		armless	-	840	880	920	975	1030	1085
,	erfect for any application. An all inclusive DA drop a		BAP, BT	965	1005	1045	1100	1155	1210
ratchet back heig	e price. Includes an internal ght adjustment and seat	AT/AW adj. T	BAP, BT	965	1005	1045	1100	1155	1210
slider.		ATS adj. T	BAP, BT	965	1005	1045	1100	1155	1210
		ATS/AW adj. T	BAP, BT	985	1025	1065	1120	1175	1230
		MAT/AW multi-function	-	1040	1080	1120	1175	1230	1285

Ships with CC01 hooded carpet casters and CY02 height cylinder

Actual dimensions will vary depending on model and options selected.

Dimensions: seat width 21" seat height from floor back width 20" seat depth 19.5" 16"-21

Weight: 49 lbs.

COM Requirements: 2 yards per chair

FREIGHT PROGRAM 11 or fewer \$25 net per chair 12 or more **free** shipping

TO ORDER, please specify: model arm pad back panel options fabric pattern fabric color price **EXAMPLE** PRMB09 ATS MF MOGULS **FLARE 2188** 1070

Mechanism Functions

Synchro Tilter

Multi Tilter (3 paddles)

adjustment.

Seat Slider (4 paddles)

Multi Tilt w/Integrated

Swivels 360°, pneumatic cylinder seat

height adjustment, seat and back tilt as unit, free floats in unlocked position, infinite position tilt lock, tilt tension control, internal ratchet back height adjustment, infinite back angle adjustment, side activated sliding seat pan.

(2 paddles)

Swivels 360°, pneumatic cylinder seat height adjustment, synchronized tilt between seat and back, free floats in unlocked position, 3 position tilt lock, tilt tension control, internal ratchet back height adjustment.

Swivels 360°, pneumatic cylinder seat height adjustment, seat and back tilt as unit, free floats in unlocked position, infinite position tilt lock, tilt tension control, internal ratchet back height adjustment, infinite back angle

Arm Options



DA drop away

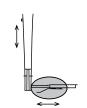


BT bullet arm pad

AT/AW adj. T includes height and width adjustment



ATS adj. T height adjustment



ATS/AW adj. T includes height and width adjustment



MAT/AW multi-function (no arm pad option)

Arm Pad Options

- SB Standard upholstered back panel. (DEFAULT)
- Ballistic nylon back recommended (no upcharge)
- Bumper back trim recommended (no upcharge) Choose from 6 colors. Refer to web site for selection.

Back Panel Options

Buzz Seating is not responsible for back panel wear or tear regardless of option chosen. For additional back wear protection, BB or BP is recommended. One option is provided without an additional upcharge. If both options are ordered a 45 list upcharge applies. Refer to web site for BP color selections.

DEFAULT IS SB UNLESS SPECIFIED OTHERWISE

	Additional Options	
MODEL#		<u>ADD</u>
CAL133	California Technical Bulletin 133	115
MF	1" layer memory foam over upgraded high density foam seat	105
EF	1" extra seat foam	46
SS	Sliding seat depth adjustment (not available with PRMB08 & stools)	98
GLBG	Stationary bell glides (set of 5)	41
HC01	Hard floor/multisurface casters (set of 5)) 41
MSLC	Self-braking hard floor casters brake when unoccupied (set of 5)	69
MSRLC	Self-braking hard floor casters brake when occupied (set of 5)	75
FR20	"Sure Grip" footring	92
LINBACK	Linear back shape width 20"/height 20.5"-23.5" (PRMB04 Only)	N/C

back height 20.5"-23.5"

GSA Contract Holder

Pronto Highback Series



Use for basic task and minimal use situations.

Stool options available on PRHB01

PRHB01

Simple adjustments.

- Designed for the larger sized
- individual as a high back chair Proportionally scaled seat and back
- Convex back

- 4" seat foam
- Soft and supple sit
- Partial assembly required

		300 lb. Capacity					All prices are LIST		
Arm Options	Arm Pad Options (default pad in bold)	COM Upholstery Grade				e 5	6		
armless	-	645	685	725	780	835	890		
DA drop away	BAP, BT	770	810	850	905	960	1015		
AT/AW adj. T	BAP, BT	770	810	850	905	960	1015		
ATS adj. T	BAP, BT	770	810	850	905	960	1015		
ATS/AW adj. T	BAP, BT	790	830	870	925	980	1035		
MAT/AW multi-function	-	845	885	925	980	1035	1090		

Ships with CC01 hooded carpet casters and CY02 height cylinder

					300 lb. Ca	All prices are LIST			
			Arm Pad Options	СОМ		Upholstery Grade		е	
Model		Arm Options	(default pad in bold)	1	2	3	4	5	6
PRHB02	swivel tilter ratchet back	armless	-	690	730	770	825	880	935
Great for mid management, conference room	DA drop away	BAP , BT	815	855	895	950	1005	1060	
and meeting applications. Simple adjustments.		AT/AW adj. T	BAP, BT	815	855	895	950	1005	1060
	ATS adj. T	BAP, BT	815	855	895	950	1005	1060	
	ATS/AW adj. T	BAP, BT	835	875	915	970	1025	1080	
		MAT/AW multi-function	-	890	930	970	1025	1080	1135

Ships with CC01 hooded carpet casters and CY02 height cylinder

				300 lb. Capacity					All prices are LIST	
No. del		A O	Arm Pad Options		COM	Uphol	stery Grad	е		
Model		Arm Options	(default pad in bold)	1	2	3	4	5	6	
PRHB03	posture back ratchet back	armless	-	755	795	835	890	945	1000	
Perfect for clerical use and tasking situations		DA drop away	BAP, BT	880	920	960	1015	1070	1125	
hat require some adjustability. Ideal control or stools.	AT/AW adj. T	BAP, BT	880	920	960	1015	1070	1125		
Stool options available on PRHB03		ATS adj. T	BAP, BT	880	920	960	1015	1070	1125	
		ATS/AW adj. T	BAP, BT	900	940	980	1035	1090	1145	
		MAT/AW multi-function	-	955	995	1035	1090	1145	1200	

Ships with CC01 hooded carpet casters and CY02 height cylinder

Actual dimensions will vary depending on model and options selected.

Dimensions: seat width 22" seat depth 23"

seat height from floor 16"-21"

back width 21" back height 25.5"-28.5" Weight: 52 lbs.

COM Requirements: 2 yards per chair

FREIGHT PROGRAM 11 or fewer \$25 net per chair 12 or more **free** shipping

TO ORDER, please specify: model arm pad back panel options fabric pattern fabric color price **EXAMPLE** PRHB03 AT/AW MSLC MOGULS **FLARE 2188** 949

Mechanism Functions

Basic Task

Swivel Tilter (1 paddle)

Posture Back (2 paddles)

adjustment.

(1 paddle)

Swivels 360°, pneumatic cylinder seat height adjustment, back depth adjust-

Swivels 360°, pneumatic cylinder seat height adjustment, seat and back tilt as unit, tilt tension control, tilt free floats or locks in upright position, internal ratchet back height adjustment.

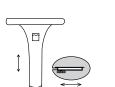
Swivels 360°, pneumatic cylinder seat

height adjustment, infinite back angle

adjustment, internal ratchet back height



Arm Options

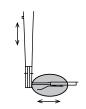


AT/AW adj. T includes height and width adjustment





ATS adj. T height adjustment



ATS/AW adj. T includes height and width adjustment



(no arm pad option)

Arm Pad Options

BAP Buzz arm pad

(default pad if none

specified except for ATS)

- SB Standard upholstered back panel. (DEFAULT)
- Ballistic nylon back recommended (no upcharge)
- Bumper back trim recommended (no upcharge) Choose from 6 colors. Refer to web site for selection.

Back Panel Options

Buzz Seating is not responsible for back panel wear or tear regardless of option chosen. For additional back wear protection, BB or BP is recommended. One option is provided without an additional upcharge. If both options are ordered a 45 list upcharge applies. Refer to web site for **BP** color selections.

DEFAULT IS SB UNLESS SPECIFIED OTHERWISE

California Technical Bulletin 133 1" layer memory foam over upgraded high density foam seat	ADD 115 105
1" layer memory foam over	
	105
1" extra seat foam	46
Sliding seat depth adjustment (not available with PRHB01 , PRHB02 & stools)	98
Stationary bell glides (set of 5)	41
Hard floor/multisurface casters (set of 5)	41
Self-braking hard floor casters brake when unoccupied (set of 5)	69
Self-braking hard floor casters brake when occupied (set of 5)	75
Stool package (with PRHB01 , PRHB03 controls only). Includes 8" cylinder and "Sure Grip" footring. Seat height extends from 20"-28".	133
Ext. stool package (with PRHB01 , PRHB03 controls only). Includes 10" cylinder and "Sure Grip" footring. Seat height extends from 22"-32".	156
"Sure Grip" footring	92
	Sliding seat depth adjustment (not available with PRHB01, PRHB02 & stools) Stationary bell glides (set of 5) Hard floor/multisurface casters (set of 5) Self-braking hard floor casters brake when unoccupied (set of 5) Self-braking hard floor casters brake when occupied (set of 5) Stool package (with PRHB01, PRHB03 controls only). Includes 8" cylinder and "Sure Grip" footring. Seat height extends from 20"-28". Ext. stool package (with PRHB01, PRHB03 controls only). Includes 10" cylinder and "Sure Grip" footring. Seat height extends from 22"-32".

GSA Contract Holder

Pronto Highback Series



Smooth and simple ride. Synchronized

movement between seat and back. Any

PRHB04

application.

- Designed for the larger sized individual as a high back chair
- Proportionally scaled seat and back
- Convex back

MAT/AW multi-function

- 4" seat foam
- Soft and supple sit
- Partial assembly required

			300 lb. Caj	All price	All prices are LIST		
Arm Options	Arm Pad Options	COM Upholstery Grade					
Ailli Options	(default pad in bold)	1	2	3	4	5	6
armless	-	755	795	835	890	945	1000
DA drop away	BAP, BT	880	920	960	1015	1070	1125
AT/AW adj. T	BAP, BT	880	920	960	1015	1070	1125
ATS adj. T	BAP, BT	880	920	960	1015	1070	1125
ATS/AW adj. T	BAP, BT	900	940	980	1035	1090	1145

955

995

1035

1090

1145 1200

Ships with CC01 hooded carpet casters and CY02 height cylinder

					300 lb. Ca	All prices are LIST			
Model		A Outions	Arm Pad Options		СОМ	Uphol	stery Grad	e	
Model		Arm Options	(default pad in bold)	1	2	3	4	5	6
PRHB08	multi tilter ratchet back	armless	-	895	935	975	1030	1085	1140
Use in applications that require maximum adjustability. Multipurpose full 6 function ergonomic control. Recommended for its		DA drop away	BAP , BT	1020	1060	1100	1155	1210	1265
		AT/AW adj. T	BAP , BT	1020	1060	1100	1155	1210	1265
infinite range and ease of adjustments.	ATS adj. T	BAP, BT	1020	1060	1100	1155	1210	1265	
		ATS/AW adj. T	BAP, BT	1040	1080	1120	1175	1230	1285
		MAT/AW multi-function	-	1095	1135	1175	1230	1285	1340

Ships with CC01 hooded carpet casters and CY02 height cylinder

Most popular	(recommended)			300 lb. Capacity					All prices are LIST		
Model		Arm Options	Arm Pad Options		СОМ	Uphol	stery Grad	le			
			(default pad in bold)	1	2	3	4	5	6		
PRHB09	multi tilt ratchet back integrated seat slider	armless	-	920	960	1000	1055	1110	1165		

Perfect for any application. An all inclusive control at a value price. Includes an internal ratchet back height adjustment and seat slider.

		Arm Pad Options		СОМ	Uphols	stery Grad	e		
	Arm Options	(default pad in bold)	1	2	3	4	5	6	
	armless	-	920	960	1000	1055	1110	1165	
:	DA drop away	BAP, BT	1045	1085	1125	1180	1235	1290	
II	AT/AW adj. T	BAP, BT	1045	1085	1125	1180	1235	1290	
	ATS adj. T	BAP, BT	1045	1085	1125	1180	1235	1290	
	ATS/AW adj. T	BAP, BT	1065	1105	1145	1200	1255	1310	
	MAT/AW multi-function	-	1120	1160	1200	1255	1310	1365	

Ships with CC01 hooded carpet casters and CY02 height cylinder

Actual dimensions will vary depending on model and options selected.

Dimensions: seat width 22" seat height from floor back width 21" back height 25.5"-28.5" 16"-21 seat depth 23"

Weight: 52 lbs.

COM Requirements: 2 yards per chair

FREIGHT PROGRAM 11 or fewer \$25 net per chair 12 or more **free** shipping

TO ORDER, please specify: model arm pad back panel options fabric pattern fabric color price **EXAMPLE** PRHB08 MAT/AW SB/BP06 MOGULS **FLARE 2188** 1095

Mechanism Functions

Synchro Tilter

Multi Tilter (3 paddles)

adjustment.

Multi Tilt w/Integrated

Swivels 360°, pneumatic cylinder seat

height adjustment, seat and back tilt as unit, free floats in unlocked position,

infinite position tilt lock, tilt tension

control, internal ratchet back height

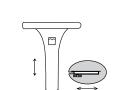
adjustment, infinite back angle adjustment, side activated sliding seat pan.

Seat Slider (4 paddles)

(2 paddles) Swivels 360°, pneumatic cylinder seat height adjustment, synchronized tilt between seat and back, free floats in unlocked position, 3 position tilt lock, tilt tension control, internal ratchet back

Swivels 360°, pneumatic cylinder seat height adjustment, seat and back tilt as unit, free floats in unlocked position, infinite position tilt lock, tilt tension control, internal ratchet back height adjustment, infinite back angle

height adjustment.

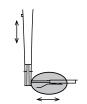


DA drop away

Arm Options

AT/AW adj. T includes height and width adjustment

ATS adj. T height adjustment



ATS/AW adj. T includes height and width adjustment



MAT/AW multi-function (no arm pad option)

Arm Pad Options





(default pad if none specified except for ATS)



BT bullet arm pad

Back Panel Options

- SB Standard upholstered back panel. (DEFAULT)
- Ballistic nylon back recommended (no upcharge)
- Bumper back trim recommended (no upcharge) Choose from 6 colors. Refer to web site for selection.

Buzz Seating is not responsible for back panel wear or tear regardless of option chosen. For additional back wear protection, BB or BP is recommended. One option is provided without an additional upcharge. If both options are ordered a 45 list upcharge applies. Refer to web site for BP color selections.

DEFAULT IS SB UNLESS SPECIFIED OTHERWISE

	Additional Options	
MODEL#		<u>ADD</u>
CAL133	California Technical Bulletin 133	115
MF	1" layer memory foam over upgraded high density foam seat	105
EF	1" extra seat foam	46
SS	Sliding seat depth adjustment (not available with PRHB08 & stools)	98
GLBG	Stationary bell glides (set of 5)	41
HC01	Hard floor/multisurface casters (set of 5)	41
MSLC	Self-braking hard floor casters brake when unoccupied (set of 5)	69
MSRLC	Self-braking hard floor casters brake when occupied (set of 5)	75
FR20	"Sure Grip" footring	92





- 24/7 Multi-shift intensive use environments
- Heavy duty components
- · Accommodates most individuals as a mid-sized chair
- Proportionally scaled seat and back
- · Built for extreme conditions
- Partial assembly required
- Memory foam seat

350 lb. Capacity

All prices are LIST

Model		Arm Options	Arm Pad Options (default pad in bold)	1	COM 2	Uphol: 3	stery Grad 4	le 5	6
PRMB01HD	basic task fixed back	armless	-	885	925	965	1020	1075	1130
Basic task situation adjustments.	ns that require minimal	DA drop away	BAP, BT	1010	1050	1090	1145	1200	1255
•		AT/AW adj. T	BAP, BT	1010	1050	1090	1145	1200	1255
Stool options available on PRMB01HD	ATS adj. T	BAP, BT	1010	1050	1090	1145	1200	1255	
		ATS/AW adj. T	BAP, BT	1025	1065	1105	1160	1215	1270
		MAT/AW multi-function	-	1085	1125	1165	1220	1275	1330

Ships with CC01-HD hooded carpet casters and CY02-HD height cylinder

250	11.	C
330	ID.	Capacit

All prices are LIST

		Arm Pad Options	СОМ	Upholstery Grade				
Model	Arm Options	(default pad in bold)	1	2	3	4	5	6
PRMB08HD multi tilter ratchet back	armless	-	1015	1055	1095	1150	1205	1260
Use in applications that require maximum adjustability. Multipurpose full 6 function	DA drop away	BAP, BT	1140	1180	1220	1275	1330	1385
ergonomic control. Recommended for its infinite range and ease of adjustments.	AT/AW adj. T	BAP, BT	1140	1180	1220	1275	1330	1385
	ATS adj. T	BAP, BT	1140	1180	1220	1275	1330	1385
	ATS/AW adj. T	BAP, BT	1155	1195	1235	1290	1345	1400
	MAT/AW multi-function	-	1215	1255	1295	1350	1405	1460

Ships with CC01-HD hooded carpet casters and CY02-HD height cylinder

Most nonular (recommended)	

Most popular (recommended)			350 lb. Capacity				All prices are LIST		
			Arm Pad Options		COM	Upholstery Grade			
Model		Arm Options	(default pad in bold)	1	2	3	4	5	6
PRMB09HD	multi tilter ratchet back integrated seat slider	armless	-	1035	1075	1115	1170	1225	1280
Perfect for any application. An all inclusive control at a value price. Includes an internal ratchet back height adjustment and seat		DA drop away	BAP, BT	1160	1200	1240	1295	1350	1405
		AT/AW adj. T	BAP, BT	1160	1200	1240	1295	1350	1405
slider.		ATS adj. T	BAP, BT	1160	1200	1240	1295	1350	1405
		ATS/AW adj. T	BAP, BT	1175	1215	1255	1310	1365	1420
		MAT/AW multi-function	-	1235	1275	1315	1370	1425	1480

Ships with CC01-HD hooded carpet casters and CY02-HD height cylinder

Actual dimensions will vary depending on model and options selected.

Dimensions: seat width 20.5" seat depth 17.5"

seat height from floor chair version 16.5"-20.5" stool version 23"-31"

back width 18" back height 20.5"-23.5" Weight: approx. 54-58 lbs.

COM Requirements: 2 yards per chair



TO ORDER, please specify: model arm pad back panel options fabric pattern fabric color price **EXAMPLE** PRMB01HD HC01-HD **ANCHORAGE** ONYX 1085

Mechanism Functions

Basic Task -**Heavy Duty Version**

(1 paddle)

Swivels 360°, pneumatic cylinder seat height adjustment, back depth adjustment.

Arm Options



DA drop away



Arm Pad Options

BAP Buzz arm pad (default pad if none specified except for ATS)



VF fixed chrome with soft urethane pad



Multi Tilter -**Heavy Duty Version**

(3 paddles)

Swivels 360°, pneumatic cylinder seat height adjustment, seat and back tilt as unit, free floats in unlocked position, infinite position tilt lock, tilt tension control, internal ratchet back height adjustment, infinite back angle adjustment.

Multi Tilt w/Integrated

Swivels 360°, pneumatic cylinder seat height adjustment, seat and back tilt as unit, free floats in unlocked position, infinite position tilt lock, tilt tension control, internal ratchet back height adjustment, infinite back angle adjust-

ment, side activated sliding seat pan.

Heavy Duty Version

Seat Slider

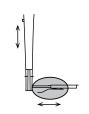
(4 paddles)



AT/AW adi. T includes height and width adjustment



ATS adj. T height adjustment



ATS/AW adj. T includes height and width adjustment



MAT/AW multi-function (no arm pad option)

Back Panel Options

- SB Standard upholstered back panel. (DEFAULT)
- Ballistic nylon back recommended (no upcharge)
- Bumper back trim recommended (no upcharge) Choose from 6 colors. Refer to web site for selection.

Buzz Seating is not responsible for back panel wear or tear regardless of option chosen. For additional back wear protection, BB or BP is recommended. One option is provided without an additional upcharge. If both options are ordered a 45 list upcharge applies. Refer to web site for BP color selections.

DEFAULT IS SB UNLESS SPECIFIED OTHERWISE

	Additional Options	
MODEL#		<u>ADD</u>
CAL133	California Technical Bulletin 133	115
EF	1" extra seat foam	46
GLBG	Stationary bell glides (set of 5)	41
HC01-HD	Hard floor casters (set of 5)	75
MSLC	Self-braking hard floor casters brake when unoccupied (set of 5)	69
MSRLC	Self-braking hard floor casters brake when occupied (set of 5)	75
SP-HD	Stool package (with PRMB01HD controls only). Includes 8" cylinder and "Sure Grip" footring. Seat height extends from 20"-28".	196
XSP-HD	Ext. stool package (with PRMB01HD controls only). Includes 10" cylinder and "Sure Grip" footring. Seat height extends from 22"-32".	219
FR20	"Sure Grip" footring	92

Warranty: 24/7 Multi-Shift Series

Standard published warranty terms and conditions apply with the following changes: 5 years on all components and 2 years on fabric and foam.



- 24/7 Multi-shift intensive use environments
- Heavy duty components
- · Accommodates most individuals as a high-back chair
- Proportionally scaled seat and back
- · Built for extreme conditions
- Partial assembly required
- Memory foam seat

350 lb. Capacity

All prices are LIST

		Arm Pad Options		СОМ	Uphol	stery Grad	e	
Model	Arm Options	(default pad in bold)	1	2	3	4	5	6
PRHB01HD basic task fixed back	armless	-	965	1005	1045	1100	1155	1210
Basic task situations that require minimal	DA drop away	BAP, BT	1090	1130	1170	1225	1280	1335
adjustments. Stool options available on PRHB01HD	AT/AW adj. T	BAP, BT	1090	1130	1170	1225	1280	1335
Stool options available oil FRHB01HD	ATS adj. T	BAP, BT	1090	1130	1170	1225	1280	1335
	ATS/AW adj. T	BAP, BT	1105	1145	1185	1240	1295	1350
	MAT/AW multi-function	-	1165	1205	1245	1300	1355	1410

Ships with heavy duty CC01-HD hooded carpet casters and CY02-HD height cylinder

				350 lb		All prices are LIS			
			Arm Pad Options COM Upholstery Grad					е	
el		Arm Options	(default pad in bold)	1	2	3	4	5	6
IB08HD	multi tilter ratchet back	armless	-	1095	1135	1175	1230	1285	1340
n application	e that require maximum	DA drap away	DAD DT	1000	1060	1200	1055	1410	1465

Use in applications that require maximum adjustability. Multipurpose full 6 function ergonomic control. Recommended for its infinite range and ease of adjustments.

		Arm Pad Options COM			opiloistery Grade					
	Arm Options	(default pad in bold)	1	2	3	4	5	6		
	armless	-	1095	1135	1175	1230	1285	1340		
m on n-	DA drop away	BAP, BT	1220	1260	1300	1355	1410	1465		
	AT/AW adj. T	BAP, BT	1220	1260	1300	1355	1410	1465		
	ATS adj. T	BAP, BT	1220	1260	1300	1355	1410	1465		
	ATS/AW adj. T	BAP, BT	1235	1275	1315	1370	1425	1480		
	MAT/AW multi-function	-	1295	1335	1375	1430	1485	1540		

Ships with heavy duty CC01-HD hooded carpet casters and CY02-HD height cylinder

Most	popular ((recommended)
	popula.	

Most popular (recommended)			350 lb. Capacity				All price	s are LIST
		Arm Pad Options		СОМ	Uphols	stery Grad	е	
Model	Arm Options	(default pad in bold)	1	2	3	4	5	6
PRHB09HD multi tilter ratchet back integrated seat slider	armless	-	1115	1155	1195	1250	1305	1360
Perfect for any application. An all inclusive control at a value price. Includes an internal	DA drop away	BAP, BT	1240	1280	1320	1375	1430	1485
ratchet back height adjustment and seat slider.	AT/AW adj. T	BAP, BT	1240	1280	1320	1375	1430	1485
Siluei.	ATS adj. T	BAP, BT	1240	1280	1320	1375	1430	1485
	ATS/AW adj. T	BAP, BT 1255 1295 1335 1390		1390	1445	1500		
	MAT/AW multi-function	-	1315	1355	1395	1450	1505	1560

Ships with heavy duty CC01-HD hooded carpet casters and CY02-HD height cylinder

Actual dimensions will vary depending on model and options selected.

Dimensions: seat width 22" seat depth 20"

seat height from floor chair version 16.5"-20.5" stool version 23"-31"

back width 20" back height 23.5"-26.5" Weight: approx. 56-60 lbs.

COM Requirements: 2 yards per chair



TO ORDER, please specify: model arm pad back panel options fabric pattern fabric color price **EXAMPLE** PRHB01HD HC01-HD **ANCHORAGE** ONYX 1140

Mechanism Functions

Basic Task -**Heavy Duty Version**

(1 paddle)

Multi Tilter -

(3 paddles)

adjustment.

Seat Slider

(4 paddles)

Heavy Duty Version

Swivels 360°, pneumatic cylinder seat height adjustment, seat and back

tilt as unit, free floats in unlocked

position, infinite position tilt lock, tilt

tension control, internal ratchet back

height adjustment, infinite back angle

Multi Tilt w/Integrated

Swivels 360°, pneumatic cylinder seat

height adjustment, seat and back tilt as unit, free floats in unlocked position, infinite position tilt lock, tilt tension control, internal ratchet back height adjustment, infinite back angle adjustment, side activated sliding seat pan.

Heavy Duty Version

Swivels 360°, pneumatic cylinder seat height adjustment, back depth adjustment.

Arm Options

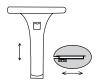


DA drop away



BAP Buzz arm pad (default pad if none specified except for ATS)

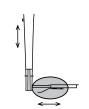
BT bullet arm pad



AT/AW adj. T includes height and width adjustment



ATS adj. T height adjustment



ATS/AW adj. T includes height and width adjustment



MAT/AW multi-function (no arm pad option)

Arm Pad Options

- SB Standard upholstered back panel. (DEFAULT)
- Ballistic nylon back recommended (no upcharge)
- Bumper back trim recommended (no upcharge) Choose from 6 colors. Refer to web site for selection.

Back Panel Options

Buzz Seating is not responsible for back panel wear or tear regardless of option chosen. For additional back wear protection, BB or BP is recommended. One option is provided without an additional upcharge. If both options are ordered a 45 list upcharge applies. Refer to web site for BP color selections.

DEFAULT IS SB UNLESS SPECIFIED OTHERWISE

	Additional Options	
MODEL#		<u>ADD</u>
CAL133	California Technical Bulletin 133	115
EF	1" extra seat foam	46
GLBG	Stationary bell glides (set of 5)	41
HC01-HD	Hard floor casters (set of 5)	75
MSLC	Self-braking hard floor casters brake when unoccupied (set of 5)	69
MSRLC	Self-braking hard floor casters brake when occupied (set of 5))	75
SP-HD	Stool package (with PRHB01HD controls only). Includes 8" cylinder and "Sure Grip" footring. Seat height extends from 20"-28".	196
XSP-HD	Ext. stool package (with PRHB01HD controls only). Includes 10" cylinder and "Sure Grip" footring. Seat height extends from 22"-32".	219
FR20	"Sure Grip" footring	92

Warranty: 24/7 Multi-Shift Series

Standard published warranty terms and conditions apply with the following changes: 5 years on all components and 2 years on fabric and foam.

Dapper Chair[™] Upholstered Seat and Gray Mesh Back



- · Polished aluminum back uprights
- Polished aluminum base
- Synchro tilt with 4 position lock
- Free floats in unlocked position
- Adjustable lumbar support
- Tilt tension adjustment
- Seat slider
- Ships KD with assembly required



300 lb. Capacity All prices are LIST **Upholstery Grade** Stock Black **DAP-FAB** 1045 1155 1185 1215 1250 1310

Ships with CC07 non-hooded carpet casters and CY08 height cylinder

Dapper Chair® Leather Seat and Leather Back



	300 lb. Capacity	All prices are	LIST
Model	Leather Color	List	
DAP-BL	Black	1375	

back width 19.25"

27"

back height 24"

Ships with CC07 non-hooded carpet casters and CY08 height cylinder







Additional Options					
	ADD				
Adj. headrest gray mesh	130				
Adj. headrest black leather	130				
Hard floor casters (set of 5)	46				
	Adj. headrest gray mesh Adj. headrest black leather				

Optional Headrest

Dimensions 19.5" seat width arm to arm width (outside) 28" arm to arm width (inside)

Weight - 52 lbs.

20.5" - 24.5" seat height from floor

COM Requirements: 1 yard per chair

TO ORDER, please specify: options fabric pattern fabric color price model **EXAMPLE** DAP-FAB DAPHR-GR MOGULS **FLARE 2188** 1125



Keen Chair[™] All Purpose Chair



- Mesh back/fabric seat
- Black frame
- 7 colors available
- Simple mechanism
- Height adjustable
- Locks in the upright position or can revert to a passive movement

back width

back height

18.5"

17.25"

- Easy no-tools-required assembly
- Ships with the arms and mechanism attached
- Ships with non-hooded all-purpose casters

Black
KEEN-BK

	300 lb. Capacity	All prices are LIST
Model	Fabric Color	Stock Fabric
KEEN-BK	Black	575
KEEN-GR	Gray	575
KEEN-BE	Blue	575
KEEN-RD	Red	575
KEEN-AP	Green	575
KEEN-OR	Orange	575
KEEN-YW	Yellow	575











KEEN-YW

59

Dimensions:

19" 22.5" seat width arm to arm outside 19" 22.5" seat depth front to back outside seat height from floor 17" - 22" base overall

Weight: 24 lbs

TO ORDER, please specify: Price model options EXAMPLE **KEEN-BK** 575 N/A





Extreme comfort, quality construction, value-priced

- · Designed with a flair
- Interchangeable arm or armless
- Black or gray, complete look
- · Mesh back, upholstered seat
- · Seat can be upholstered in a variety of textiles
- Very minimal assembly required



Black LNUP-STK-BK



All prices are LIST

Model	Color	Description	Stock Fabric	Upholsto 1	ery Grade 3
STK-BK	Black	arm/armless	440	495	525
LNUP-STK-GR	Gray	arm/armless	440	495	525

Ships with arms and interchangeable armless caps

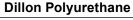
Upholstery

Click Below To View Swatches

Anchorage/Open House









Seats can be upholstered in any approved fabric. Contact customer service for details.



Gray LNUP-STK-GR

Dimensions 20.625" seat width 18.5" seat depth 18" 22.5" 22" seat height from floor arm to arm outside

front to back outside base overall overall height from floor 34.5"

back width 19.625" back height

Weight: 24 lbs

TO ORDER, please specify: Price **EXAMPLE** LNUP-STK-BK Lapis 2094 seat fabric 495

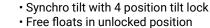
30" Nested

Add 15" for each additional chair

FREIGHT PROGRAM 11 or fewer \$25 net per chair 12 or more **free** shipping

Cloud Chair Upholstered Seat / Mesh Back





Free floats in unlocked position

Upholstered seat and mesh back

· Tilt tension adjustment

· Seat slider

Multifunction arms

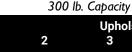
· Ships KD with assembly required

300 lb. Capacity

All prices are LIST

Model	Charle			Upholst	ery Grade		
Model	Stock	1	2	3	4	5	6
Cloud Chair-BK	725	835	855	885	920	975	1035

Black frame, black mesh back, stock charcoal-gray fabric seat Ships with CC07 non-hooded carpet casters and CY08 height cylinder



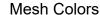
All prices are LIST

back width 21"

back height 23.5"

No. J. I	04			Upholsto	ery Grade		
Model	Stock	1	2	3	4	5	6
Cloud Chair-GR	725	835	855	885	920	975	1035

Gray frame, gray mesh back, stock charcoal-gray fabric seat Ships with CC07 non-hooded carpet casters and CY08 height cylinder





Black Gray

	Additional Options	
MODEL#		<u>ADD</u>
HC11-BK	Black hard floor casters (set of 5)	46
HC11-GR	Gray hard floor casters (set of 5)	46

Stock Gray Seat Fabric



21.5" seat width 20"-22.25" seat height from floor 16"-19"

Chair 45 lbs.

TO ORDER, please specify: **EXAMPLE**

FREIGHT PROGRAM

11 or fewer \$25 net per chair

12 or more **free** shipping

Cloud Chair-BK

options

fabric pattern stock

fabric color Price 725 stock gray

Arm Options



DA Drop Away Adjustable T-Arm

Adjustable 2.5" in height and can be dropped completely rearward with tension adjustment. Available with any arm pad option.

DA add 125 list



AT/AW Adjustable T-Arm

Traditional style. Adjustable 2.5" in height. Arms can be adjusted out from the seat an additional 2" on each side. Available with any arm pad

AT/AW add 125 list



ATS Adjustable T-Arm

Contemporary style. Adjustable 2.5" in height. Available with any arm pad option. ATS add 125 list



ATS/AW Adjustable T-Arm including Width Adjustment Brackets

ATS contemporary style adjustable T-Arm includes AW adjustable width brackets. Adjustable 2.5" in height. Arms can be adjusted out from the seat an additional 2" on each side. Available with any arm pad option.

ATS/AW add 140 list

MAT/AW add 200 list



MAT/AW Multi-Function Arm

Adjusts 2.5" in height. Pads have center pivot point and rotate 22" in and out (2 separate directions). Additionally, pads slide forward and rearward with 2" of travel. Width adjustable brackets included.



Hooded Caster - Wheels are covered by a "Hood"

Non-Hooded Caster - Casters are exposed



is seated in chair

AL Adjustable Loop Arm Urethane. Adjust 2.5" in height

Use with Big & Tall, Shield, Pronto 24/7. AL add 185 list

Reverse Locking Caster - Casters do not allow the chair to roll when someone

Casters

Definitions

Carpet Caster - Hard wheel for use on soft surfaces such as carpet

Hard Floor Caster - Soft wheel for use on tile, wood, vinyl, concrete or any other hard surface

Multi-Surface Caster – Hard wheel for use on all floor types

Locking Caster – Casters do not allow the chair to roll when nobody is seated in chair



Pronto/Snap/Melo Basic & Medical Stool

Black hooded caster

CC01 - Carpet casters add 41 list / set of 5

HC01 – Hard floor casters add **41** list / set of 5

Jem/Caboodle

Large wheel black hooded caster

CC02 - Carpet casters add 46 list / set of 4

HC02 - Hard floor casters add 46 list / set of 4

Rika/Melo/Pronto Mesh/Dandy/Nifty

Black non-hooded caster CC07 - Black carpet casters add 46 list / set of 5

CC07-SL - Black & silver carpet casters add 46 list / set of 5

HC07 - Hard floor casters add 46 list / set of 5

Jem/Melo Side

Small wheel black caster

CC09 - Black carpet casters add 46 list / set of 4 HC09 - Hard floor casters add 46 list / set of 4

Pronto HD/Shield/Big & Tall

Shield HD/Big & Tall HD

Black non-hooded caster

MSSHD - Multi-surface add 75 list / set of 6

Universal Chrome Caster

Chrome hooded caster

CCCH – Carpet casters add **52** list / set of 5 **HCCH** – Hard floor casters add **52** list / set of 5

Black hooded caster

MSLC - Multi-surface add 69 list / set of 5



MSRLC - Multi-surface casters add 75 list / set of 5

Universal Reverse Locking Caster

Black non-hooded caster

CC01-HD - Carpet casters add 75 list / set of 5

HC01-HD - Hard floor casters add 75 list / set of 5

GL01 add 12 list / set of 4

GL07 add 29 list / set of 4

Universal Locking Caster

Jem/Melo Side

Black nylon glide caster

Black hooded caster

Black nylon caster

Black nylon glide caster GL04 add 12 list / set of 4

Universal Bell Glide

Black nylon glide caster GLBG add 41 list / set of 5

Arm Pad Options



BAP Buzz arm pad profile (default pad if none specified except for ATS) add 35 list per pair



BT bullet arm pad profile (recommended and default for ATS) add 35 list per pair

Accessories



Ballistic nylon back

Can be applied for added strength. Prevents scratching or tearing of fabric. Black in color. Used in place of plastic

BB No upcharge

*ordered in conjunction with BP bumper guard

add 45 list

Entire chair - Grade 5 list



Bumper back trim

Vinyl strip attached to the outer perimeter of the rear back panel of chair to protect against edge back wear. Available in 6 colors that can be color coordinated with fabric or vinyl. Refer to web site for color selections.

BP No upcharge

*ordered in conjunction with BB ballistic nylon add 45 list



Sliding seat pan

Allows the seat to be adjusted to different depth settings. Permits 2.5" of travel at multiple lock-in points.

SS (MESH) add 87 list SS add 98 list *Not available on stools



1" Additional seat foam

Add for increased seat comfort.

EF standard foam add 46-64 list depending on model

MF 1" layer memory foam over upgraded high density foam seat add 105 list



Standard stool package

Seat height from floor ranges from 20" to 28". Actual seat heights can vary depending upon model. Footring and 8" travel cylinder included.

SP add 133 list SP-HD add 196 list



Extended stool package

Seat height from floor ranges from 22" to 32". Actual seat heights can vary depending upon model. Footring and 10" travel cylinder included.

XSP add 156 list XSP-HD add 219 list



CAL 133

Fire blocker is upholstered over seat and back foam. CAL133 add 60-140 list

depending on model

Headrest

Rika series

RAHR add 130 list

Please refer to specific chair models for available accessory options.

Parts List Customer is responsible for shipping cost for parts and upholstery.

MODEL#	ITEM	LIST PRICE
<u>ARMS</u>		
DA	Drop away (complete) - specify pad	125 pair
VF	V shaped fixed	105 pair
AT/AW	Adjustable height & width (complete) - specify pad	125 pair
ATS	Contemporary adjustable height (complete) - specify pad	125 pair
ATS/AW	Contemporary adjustable height & width (complete) - specify pad	140 pair
MAT/AW	Multi-Function height & weight (complete)	200 pair
AW	Adjustable width brackets *when purchased separately	29 pair
AL	Adjustable height loop	185 pair
BAP	Buzz Arm Pad (replaced Diamond Pad)	35 pair
вт	Bullet Pad	35 pair
RMFA	Rika multi function height adjustable	115 pair
CYLINDER		
CY00	Specialty - 2.5" Travel	35 ea
CY01	Bantam/Petite - 3" Travel	35 ea
CY02	Pronto MB & HB - 5" Travel	41 ea
CY02-CH	Pronto MB & HB/Pronto Mesh/Melo/Medical Chrome - 5" Travel	52 ea
CY02-HD	Pronto Heavy Duty - 5" Travel	58 ea
CY02-HD2	Shield/Big & Tall - 5" Travel	58 ea
CY02-SHD	Shield/Big & Tall Super Heavy Duty - 5" Travel	127 ea
CY03	Chair/Stool - 7.5" Travel	46 ea
CY04	Stool - 8" Travel	41 ea
CY04-CH	Stool Chrome - 8" Travel	58 ea
CY04-HD	Stool Heavy Duty - 8" Travel	104 ea
CY05	Extended Stool - 10" Travel	64 ea
CY05-CH	Extended Stool Chrome - 10" Travel	81 ea
CY05-HD	Extended Stool Heavy Duty - 10" Travel	127 ea
CY06	Melo/Pronto Mesh - 4" Travel	46 ea
CY06-CH	Melo/Pronto Mesh Chrome - 4" Travel	46 ea
CY06-HD	Melo/Pronto Mesh Heavy Duty - 4" Travel	58 ea
CY07	Rika Short / Nifty - 3" Travel	46 ea
CY08	Rika Standard - 4" Travel	46 ea
CY09	Rika Tall - 5" Travel	46 ea
CY10	Dandy - 5" Travel	46 ea
CY13	Medical/Snap - 5" Travel	41 ea
CY14	Melo Basic - 5" Travel	41 ea
CY16	LOD20 - Auto Return	46 ea
CY17	LOD40 - 2.5" Travel	46 ea
CY18	Nifty - 4" Travel	46 ea
CY19	LOD50/60/70 - 5" Travel	46 ea
CY20	LOD80 - 2.75" Travel	46 ea
CY22	Rika Short Leather - 3.5" Travel	46 ea
COVER	Cylinder Cover Can	35 ea
	,	

arts and upho	<u> </u>	
MODEL#	ITEM	LIST PRICE
BASE		
BASE22	22" Poly Base in Blk, Dk Gray, Lt Gray, Sand Medical	52 ea
BASE22-A	22" Polished Aluminum Base Medical/Snap (not availabe on stools)	115 ea
BASE23	23" Poly Black Base Snap	52 ea
BASE24	24" Poly Black Base Bantam/Petite/Urethane	52 ea
BASE24-M	24" Poly Base in Blk, Dk Gray,Lt Gray, Sand Medical/Snap	52 ea
BASE25-TH	25" Thunder Poly Black Base Melo/Pronto Mesh	52 ea
BASE25-THA	25" Thunder Polished Aluminum Base Melo/Pronto Mesh	115 ea
BASE26	26" Poly Black Base Pronto MB/HB	52 ea
BASE26-A	26" Polished Aluminum Base Pronto MB/HB	115 ea
BASE27.5-HD	27.5" Poly Black Base Big & Tall/Shield	75 ea
BASE27.5-SHD	27.5" Steel Black Base Big & Tall HD/Shield HD	219 ea
BASE-PAB	Rika Polished Aluminum Base	115 ea
BASE-PBB	Rika Poly Black Base	52 ea
BACO	Base Collar (adds 3/4" to seat height	6 ea
MISCELLANE	ous	
FR20	20" Sure Grip Foot Ring	92 ea
Conta	act Customer Service for parts not show	n.
ı	SHIPPING COST APPLIES	
5	Customer is responsible for shipping cost for parts and upholstery.	

Parts List Customer is responsible for shipping cost for parts and upholstery.

MODEL#	ITEM	LIST PRICE
CARPET CAS	STERS	
CC01	Hooded Carpet Caster (Black)	41
	Pronto/Urethane/Snap/Melo Basic	set of 5
CC01-HD	Carpet Heavy Duty Caster (Black)	75
	Pronto HD/Big & Tall/ Shield	set of 5
CC02	Hooded Carpet Caster (Black) Large Wheel	46
	Caboodle/Jem	set of 5
CC07	Carpet Caster (Black)	46
	Dandy/Nifty/Melo/Pronto Mesh/Rika	set of 5
CC07-SL	Carpet Caster (Black & Silver)	46
	Melo/Pronto Mesh	set of 5
CC09	Carpet Caster (Black) Small Wheel	46
	Jem/Melo Side	set of 5
СССН	Carpet Caster (Chrome)	52
		set of 5
HARD FLOOR	RCASTERS	
HC01	Hooded Hard Floor Caster (Black)	41
	Pronto/Urethane/Snap/Melo Basic	set of 5
HC01-HD	Hard Floor Heavy Duty Caster (Black)	75
11001 112	Pronto HD/Big & Tall/Shield	set of 5
HC02	Hooded Hard Floor Caster (Black) Large Whe	el 46
HCUZ	Caboodle/Jem	set of 5
HC07	Hard Floor Caster (Black)	46
псо/	Dandy/Nifty/Melo/Pronto Mesh/Rika	set of 5
11000		
HC09	Hard Floor Caster (Black) Small Wheel Jem/Melo Side	46 set of 5
110011		
нссн	Hard Floor Caster (Chrome)	52 set of 5
		301010
<u>GLIDES</u>		
GL01	Glide (Black Nylon)	12
	Flite	set of 4
GL02	Glide (Black Nylon)	12
	Jem (short)/Jem Arm Hole Covers	set of 4
GL03	Glide (Black Nylon)	12
	Melo Side (short)	set of 4
GL04	Glide (Black Nylon)	12
	Start	set of 4
GL05	Glide (Black Nylon)	12
	LOD20	set of 4
GL06	Glide (White Nylon)	12
	LOD151/157	set of 4
GL07	Glide (Black Nylon)	29
	Jem/Melo Side (tall)	set of 4
GLBG	Stationary Bell Glide	41
		set of 5
GLRF	Rubber Feet	35
		set of 4

MODEL#	ITEM	LIST PRICE
MULTI-SUI	RFACE CASTERS	
MS02	Multi-Surface Caster (Black)	46
	LOD40/LOD50	set of 5
MS03	Multi-Surface Caster (Black) LOD60/LOD70/LOD80	46 set of 5
MSLC	Multi-Surface Locking Caster (Black)	69
	*Breaks when not seated	set of 5
MSRLC	Multi-Surface Reverse Locking Caster (Black) *Breaks when seated	75 set of 5
MSSHD	Multi-Surface Super Heavy Duty Caster (Black) Big & Tall HD/Shield HD	75 set of 6
UPHOLSTE	<u>ERY</u> Net P	rice
Grade 1	Specify Pattern/Color	35 per yd
Grade 2	Specity Pattern/Color	45 per yd
Grade 3	Specify Pattern/Color	50 per yd
Grade 4 Grade 5	Specify Pattern/Color	60 per yd
Grade 5 Grade 6	Specify Pattern/Color Specify Pattern/Color	75 per yd 95 per yd
Ballistic Ny		50 per yd
Co	ontact Customer Service for parts not show	vn.
	SHIPPING COST APPLIES	









